
NUTRITION

SCIENCE AND APPLICATIONS



Dietary Reference Intakes: Recommended Intakes for Individuals: Vitamins Vitamin Vitamin Pantothenic Life Stage Vitamin A Vitamin C Vitamin D Vitamin E Vitamin K Thiamin Riboflavin Niacin Folate Acid **Biotin** Choline B B₁₂ (mg/day) $(\mu g/day)^{b,c}$ $(mg/day)^d$ (μg/day) (mg/day) (mg/day)^e (mg/day) (μg/day)^f (µg/day) (mg/day) (μg/day) (mg/day)^g Group (µq/day)a Infants 2* 5* 400* 40* 10* 4* 2.0* 0.2* 0.3* 65* 0.4* 1.7* 125* 0-6 mo 0.1* 6-12 mo 500* 50* 10* 5* 2.5* 0.3* 0.4* 4* 0.3* 80* 0.5* 1.8* 6* 150* Children 300 15 15 6 30* 0.5 0.5 6 0.5 150 0.9 2* 8* 200* 1-3 y 400 25 7 200 3* 12* 250* 4-8 y 15 55* 0.6 8 1.2 Males 300 600 45 11 60* 0.9 0.9 12 1.0 1.8 4* 20* 375* 9-13 y 15 14-18 y 900 75 15 15 75* 1.2 1.3 16 400 2.4 5* 25* 550* 1.3 90 30* 550* 19-30 y 900 15 15 120* 1.2 1.3 16 1.3 400 2.4 5* 31-50 y 900 90 15 15 120* 1.2 1.3 16 1.3 400 2.4 5* 30* 550* 51-70 v 900 90 15 15 120* 1.2 1.3 16 1.7 400 2.4h 5* 30* 550* 1.2 2.4h 5* 30* 550* >70 y 900 90 20 15 120* 1.3 16 1.7 400 **Females** 600 45 11 60* 0.9 0.9 12 1.0 300 4* 20* 375* 9-13 y 15 1.8 14-18 y 700 65 15 15 75* 1.0 1.0 14 1.2 400ⁱ 2.4 5* 25* 400* 19-30 v 700 75 15 15 90* 14 400 5* 30* 425* 1.1 1.1 1.3 2.4 75 30* 31-50 y 700 15 15 90* 1.1 1.1 14 1.3 400i 2.4 5* 425* 51-70 y 700 75 15 15 90* 1.1 1.1 14 1.5 400 2.4h 5* 30* 425* 400 5* >70 y 700 75 20 15 90* 1.1 1.1 14 1.5 2.4h 30* 425* Pregnancy 14-18 y 750 80 15 15 75* 1.4 1.4 18 1.9 600^j 2.6 6* 30* 450* 19-30 y 770 85 15 15 90* 1.4 1.4 18 1.9 600i 26 6* 30* 450* 770 90* 1.4 18 6* 30* 450* 31-50 y 85 15 15 1.4 1.9 600^j Lactation 7* 35* 14-18 y 1200 115 15 19 75* 1.4 1.6 17 2.0 500 2.8 550* 19-30 y 120 15 19 90* 1.4 1.6 17 7* 35* 550* 31-50 y 1300 120 15 90* 500 7* 35* 550* 19 1.4 1.6 17 20 28

Note: This table (taken from the DRI reports, see www.nap.edu) presents Recommended Dietary Allowances (RDAs) in **bold** type and Adequate Intakes (Als) in ordinary type followed by an asterisk (*). RDAs and Als may both be used as goals for individual intakes. RDAs are set to meet the needs of almost all (97 to 98 percent) healthy individuals in a group. For healthy breastfed infants, the Al is the mean intake. The Al for all other life stage and gender groups is believed to cover the needs of all healthy individuals in the groups, but lack of data or uncertainty in the data prevent being able to specify with confidence the percentage of individuals covered by this intake.

^aAs retinol activity equivalents (RAEs). 1 RAE = 1 μg retinol, 12 μg β -carotene, 24 μg α -carotene, or 24 μg β -cryptoxanthin. The RAE for dietary provitamin A carotenoids is two-fold greater than retinol equivalents (REs), whereas the RAE for preformed vitamin A is the same as the RE.

bAs cholecalciferol. 1 μg cholecalciferol = 40 IU vitamin D.

^cUnder the assumption of minimal sunlight.

 d As α -tocopherol, which includes RRR- α -tocopherol, the only form of α -tocopherol that occurs naturally in foods, and the 2R-stereoisomeric forms of α -tocopherol (RRR-, RSR-, RRS, and RSS- α -tocopherol) that occur in fortified foods and supplements. It does not include the 2S-stereoisomeric forms of α -tocopherol (SRR-, SSR-, SRS-, and SSS- α -tocopherol), also found in fortified foods and supplements.

 $^{\mathrm{e}}$ As niacin equivalents (NEs), 1 mg niacin = 60 mg tryptophan; 0–6 months = preformed niacin (not NE).

 $^f\!As$ dietary folate equivalents (DFE). 1 DFE = 1 μg food folate = 0.6 μg folic acid from fortified food or as a supplement consumed with food = 0.5 μg of a supplement taken on an empty stomach.

^gAlthough Als have been set for choline, there are few data to assess whether a dietary supply of choline is needed at all stages of the lifecycle, and it may be that the choline requirement can be met by endogenous synthesis at some of these stages.

 $^{\rm h}$ Because 10–30% of older people may malabsorb food-bound B₁₂ it is advisable for those older than 50 years to meet their RDA mainly by consuming foods fortified with B₁₂ or a supplement containing B₁₂.

In view of evidence linking folate intake with neural tube defects in the fetus, it is recommended that all women capable of becoming pregnant consume 400 µg from supplements or fortified foods in addition to intake of food folate from a varied diet.

It is assumed that women will consume 400 μg from supplements or fortified foods until their pregnancy is confirmed and they enter prenatal care, which ordinarily occurs after the end of the periconceptional period—the critical time for neural tube formation

Source: Dietary Reference Intake Tables: The Complete Set. Institute of Medicine, National Academy of Sciences available online at www.nap.edu. Reprinted with permission from Dietary Reference Intakes: The Essential Guide to Nutrient Requirements, 2006, by the National Academy of Sciences, Washington, D.C. Institute of Medicine, Food and Nutrition Board Dietary Reference Intakes for Calcium and Vitamin D (2011), National Academies Press, Washington DC, 2011.

Dietary	Refere	nce Inta	akes: F	Recomr	nende	d Intak	es for Inc	dividuals	: Minerals	S					
Life Stage Group	Calcium (mg/day)	Chromium (µg/day)		Fluoride (mg/day)	lodine (μg/day)	Iron (mg/day)	Magnesium (mg/day)	Manganese (mg/day)	Molybdenum (μg/day)	Phosphorous (mg/day)	Selenium (µg/day)	Zinc (mg/day)	Sodium (g/day)	Chloride (g/day)	Potassium (g/day)
Infants															
0–6 mo	200*	0.2*	200*	0.01*	110*	0.27*	30*	0.003*	2*	100*	15*	2*	0.12*	0.18*	0.4*
6–12 mo	260*	5.5*	220*	0.5*	130*	11	75*	0.6*	3*	275*	20*	3	0.37*	0.57*	0.7*
Children															
1–3 y	700	11 *	340	0.7*	90	7	80	1.2*	17	460	20	3	1.0*	1.5*	3.0*
4–8 y	1000	15*	440	1*	90	10	130	1.5*	22	500	30	5	1.2*	1.9*	3.8*
Males															
9–13 y	1,300	25*	700	2*	120	8	240	1.9*	34	1,250	40	8	1.5*	2.3*	4.5*
14–18 y	1,300	35*	890	3*	150	11	410	2.2*	43	1,250	55	11	1.5*	2.3*	4.7*
19–30 y	1,000	35*	900	4*	150	8†	400	2.3*	45	700	55	11	1.5*	2.3*	4.7*
31–50 y	1,000	35*	900	4*	150	8†	420	2.3*	45	700	55	11	1.5*	2.3*	4.7*
51–70 y	1,000	30*	900	4*	150	8†	420	2.3*	45	700	55	11	1.3*	2.0*	4.7*
> 70 y	1,200	30*	900	4*	150	8†	420	2.3*	45	700	55	11	1.2*	1.8*	4.7*
Females															
9–13 y	1,300	21*	700	2*	120	8	240	1.6*	34	1,250	40	8	1.5*	2.3*	4.5*
14–18 y	1,300	24*	890	3*	150	15†‡	360	1.6*	43	1,250	55	9	1.5*	2.3*	4.7*
19–30 y	1,000	25*	900	3*	150	18†‡	310	1.8*	45	700	55	8	1.5*	2.3*	4.7*
31–50 y	1,000	25*	900	3*	150	18†‡	320	1.8*	45	700	55	8	1.5*	2.3*	4.7*
51–70 y	1,200	20*	900	3*	150	8†	320	1.8*	45	700	55	8	1.3*	2.0*	4.7*
> 70 y	1,200	20*	900	3*	150	8†	320	1.8*	45	700	55	8	1.2*	1.8*	4.7*
Pregnancy	,														
14–18 y	1,300	29*	1,000	3*	220	27	400	2.0*	50	1,250	60	12	1.5*	2.3*	4.7*
19–30 y	1,000	30*	1,000	3*	220	27	350	2.0*	50	700	60	11	1.5*	2.3*	4.7*
31–50 y	1,000	30*	1,000	3*	220	27	360	2.0*	50	700	60	11	1.5*	2.3*	4.7*
Lactation															
14–18 y	1,300	44*	1,300	3*	290	10	360	2.6*	50	1,250	70	13	1.5*	2.3*	5.1*
19–30 y	1,000	45*	1,300	3*	290	9	310	2.6*	50	700	70	12	1.5*	2.3*	5.1*
31–50 y	1,000	45*	1,300	3*	290	9	320	2.6*	50	700	70	12	1.5*	2.3*	5.1*

Note: This table (taken from the DRI reports, see www.nap.edu) presents Recommended Dietary Allowances (RDAs) in **bold** type and Adequate Intakes (Als) in ordinary type followed by an asterisk (*). RDAs and Als may both be used as goals for individual intakes. RDAs are set up to meet the needs of almost all (97-98%) healthy individuals in a group. It is calculated from an EAR. If sufficient scientific evidence is not available to establish an EAR, and thus calculate an RDA, an AI is usually developed. For healthy breastfed infants, the AI is the mean intake. The AI for all other life stage and gender groups is believed to cover the needs of all healthy individuals in the groups, but lack of data or uncertainty in the data prevent being able to specify with confidence

Source: Dietary Reference Intake Tables: The Complete Set. Institute of Medicine, National Academy of Sciences. Available online at www.nap.edu. Reprinted with permission from Dietary Reference Intakes: The Essential Guide to Nutrient Requirements, 2006, by the National Academy of Sciences, Washington, D.C. Institute of Medicine, Food and Nutrition Board Dietary Reference Intakes for Calcium and Vitamin D (2011), National Academies Press, Washington DC, 2011.

the percentage of individuals covered by this intake. † The RDA is increased for vegetarians. Value = RDA \times 1.8 ‡ The RDA is increased for women taking oral contraceptives for 14–18 years = 11.4 mg/day, for 19–50 years = 10.9 mg/day.

Acceptable Macronutrient Distribution Ranges (AMDR) for Healthy Diets as a Percent of Energy Age Carbohydrate Added Sugars Total Fat Linoleic Acid α-Linolenic Acid Proteins

Age	Carbonyurate	Added Sugars	i Olai Fal	LITIOIEIC ACIU	α-Linoleilic Acid	Protein
1–3 y	45–65	≤25	30–40	5–10	0.6-1.2	5–20
4–18 y	45–65	≤25	25–35	5–10	0.6-1.2	10–30
≥19 y	45-65	≤25	20–35	5–10	0.6-1.2	10–35

Source: Institute of Medicine, Food and Nutrition Board. "Dietary Reference Intakes for Energy,

Carbohydrate, Fiber, Fat, Fatty Acids, Cholesterol, Protein, and Amino Acids." Washington, D.C.: National Academies Press, 2002, 2005.

Dietary Reference Intakes: Recommended Intakes for Individuals: Carbohydrates, Fiber, Fat, Fatty Acids, Protein, and Water

Life Stage	Carbohydrate	Fiber	Fat	Linoleic Acid	α-Linolenic Acid	Protein		<i>Water</i> ^b	
Group	(g/day)	(g/day)	(g/day)	(g/day)	(g/day)	(g/kg/day)a	(g/day)	(L/day)	
Infants									
0–6 mo	60*	ND	31*	4.4*†	0.5*‡	1.52*	9.1*	0.7*	
6–12 mo	95*	ND	30*	4.6*†	0.5*‡	1.50	11.0	0.8*	
Children									
1–3 y	130	19*	ND	7*	0.7*	1.10	13	1.3*	
4–8 y	130	25*	ND	10*	0.9*	0.95	19	1.7*	
Males									
9–13 y	130	31*	ND	12*	1.2*	0.95	34	2.4*	
14–18 y	130	38*	ND	16*	1.6*	0.85	52	3.3*	
19–30 y	130	38*	ND	17*	1.6*	0.80	56	3.7*	
31–50 y	130	38*	ND	17*	1.6*	0.80	56	3.7*	
51–70 y	130	30*	ND	14*	1.6*	0.80	56	3.7*	
>70 y	130	30*	ND	14*	1.6*	0.80	56	3.7*	
Females									
9–13 y	130	26*	ND	10*	1.0*	0.95	34		
14–18 y	130	26*	ND	11*	1.1*	0.85	46	2.1*	
19–30 y	130	25*	ND	12*	1.1*	0.80	46	2.3*	
31–50 y	130	25*	ND	12*	1.1*	0.80	46	2.7*	
51–70 y	130	21*	ND	11*	1.1*	0.80	46	2.7*	
>70 y	130	21*	ND	11*	1.1*	0.80	46	2.7*	
Pregnancy	175	28*	ND	13*	1.4*	1.10	71	3.0*	
Lactation	210	29*	ND	13*	1.3*	1.10	71	3.8*	

ND = not determined. *Values are AI (Adequate Intakes), † Refers to all ω-6 polyunsaturated fatty acids,

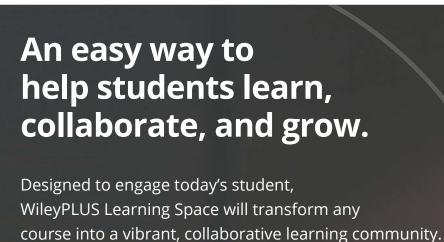
Source: Institute of Medicine, Food and Nutrition Board. "Dietary Reference Intakes for Energy, Carbohydrate, Fiber, Fat, Fatty Acids, Cholesterol, Protein, and Amino Acids" (2002/2005); "Dietary Reference Intakes for Water, Potassium, Sodium, Chloride, and Sulfate" (2005). Washington, D.C.: National Academies Press.

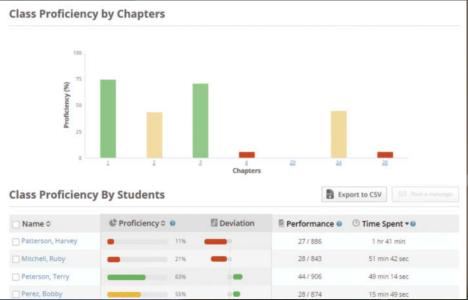
 $[\]ddagger$ Refers to all ω -3 polyunsaturated fatty acids.

^aBased on g protein per kg of body weight for the reference body weight, e.g., for adults 0.8 g/kg body weight for the reference body weight.

^bTotal water includes all water contained in food, beverages, and drinking water.

WileyPLUS Learning Space Includes ORION ★ Adaptive Practice









Identify which students are struggling early in the semester.

Educators assess the real-time engagement and performance of each student to inform teaching decisions. Students always know what they need to work on.



Facilitate student engagement both in and outside of class.

Educators can quickly organize learning activities, manage student collaboration, and customize their course.



Measure outcomes to promote continuous improvement.

With visual reports, it's easy for both students and educators to gauge problem areas and act on what's most important.



NUTRITION SCIENCE AND APPLICATIONS





NUTRITIONS SCIENCE AND APPLICATIONS



Lori Smolin
University of Connecticut

Mary Grosvenor



VICE PRESIDENT & DIRECTOR Petra Recter DIRECTOR Kevin Witt EXECUTIVE EDITOR Ryan Flahive EXECUTIVE MARKETING MANAGER Clay Stone ASSOCIATE DEVELOPMENT EDITOR Lauren Elfers

MARKET SOLUTIONS ASSISTANT Emma Townsend-Merino / Mili Ali

DESIGN DIRECTOR

CONTENT MANAGER

SENIOR MEDIA SPECIALIST

Svetlana Barskaya
SENIOR PRODUCTION EDITOR

SENIOR PHOTO EDITOR

TEXT DESIGN

COVER DESIGN

Harry Nolan

Kevin Holm

Sevil Holm

Svetlana Barskaya

Patricia McFadden

Mary Ann Price

Wendy Lai

Wendy Lai

Cover Photo: Ian Knaggs Photography/Getty Images Chapter Outline Icons: iStockphoto

This book was set in Minion Pro Regular 10/12 pt by Aptara*, Inc. and printed and bound by Courier Companies.

This book is printed on acid-free paper.

Founded in 1807, John Wiley & Sons, Inc. has been a valued source of knowledge and understanding for more than 200 years, helping people around the world meet their needs and fulfill their aspirations. Our company is built on a foundation of principles that include responsibility to the communities we serve and where we live and work. In 2008, we launched a Corporate Citizenship Initiative, a global effort to address the environmental, social, economic, and ethical challenges we face in our business. Among the issues we are addressing are carbon impact, paper specifications and procurement, ethical conduct within our business and among our vendors, and community and charitable support. For more information, please visit our website: www.wiley.com/go/citizenship.

Copyright © 2016 John Wiley & Sons, Inc. All rights reserved. No part of this publication may be reproduced, stored in a retrieval system, or transmitted in any form or by any means, electronic, mechanical, photocopying, recording, scanning or otherwise, except as permitted under Sections 107 or 108 of the 1976 United States Copyright Act, without either the prior written permission of the Publisher, or authorization through payment of the appropriate per-copy fee to the Copyright Clearance Center, Inc., 222 Rosewood Drive, Danvers, MA 01923 (website: www.copyright.com). Requests to the Publisher for permission should be addressed to the Permissions Department, John Wiley & Sons, Inc., 111 River Street, Hoboken, NJ 07030-5774, (201) 748-6011, fax (201) 748-6008, or online at: www.wiley.com/go/permissions.

Evaluation copies are provided to qualified academics and professionals for review purposes only, for use in their courses during the next academic year. These copies are licensed and may not be sold or transferred to a third party. Upon completion of the review period, please return the evaluation copy to Wiley. Return instructions and a free-of-charge return shipping label are available at: www.wiley.com/go/returnlabel. If you have chosen to adopt this textbook for use in your course, please accept this book as your complimentary desk copy. Outside of the United States, please contact your local sales representative.

Library of Congress Cataloging in Publication Data:

ISBN (BRV): 978-1-119-08710-6 ISBN (EVALC): 978-1-119-23936-9

The inside back cover will contain printing identification and country of origin if omitted from this page. In addition, if the ISBN on the back cover differs from the ISBN on this page, the one on the back cover is correct.

Printed in the United States of America

 $10\ 9\ 8\ 7\ 6\ 5\ 4\ 3\ 2\ 1$

About the Authors

Lori A. Smolin received a bachelor of science degree from Cornell University, where she studied human nutrition and food science. She received a doctorate from the University of Wisconsin at Madison, where her doctoral research focused on B vitamins, homocysteine accumulation, and genetic defects in homocysteine metabolism. She completed postdoctoral training both at the Harbor–UCLA Medical Center, where she studied human obesity, and at the University of California–San Diego, where she studied genetic defects in amino acid metabolism. She has published articles in these areas in peer-reviewed journals. Dr. Smolin is currently at the University of Connecticut, where she has taught both in the Department of Nutritional Science and in the Department of Molecular and Cell Biology. Courses she has taught include introductory nutrition, life cycle nutrition, food preparation, nutritional biochemistry, general biochemistry, and introductory biology. In her spare time Dr. Smolin enjoys bicycling and watercolor painting.



Mary B. Grosvenor holds a bachelor of arts in English from Georgetown University and a master of science in Nutrition Science from the University of California at Davis. This combination provides her an ideal background for nutrition writing. She is a registered dietitian and has worked in clinical as well as research nutrition, in hospitals and communities, large and small, in the western United States. She teaches at the community college level and has published articles in peer-reviewed journals in nutritional assessment and nutrition and cancer. Her training and experience provide practical insights into the application and presentation of the science in this text.



Dedication

To my sons, Zachary and Max, and my husband David, for their love, support, and humorous outlook on life. To my mother, Shirlee Smolin, who is a testament to the health benefits of eating well and staying physically and mentally active.

LAS

To Peter, David, and John for their advice, patience, and editorial services, but most of all for continuing to remind me what is important in life.

MBG

Preface



a science-oriented nutrition course. The material is appropriate for a college student at any level, freshman to senior, taking this course to fulfill a science requirement. The clear, concise writing style—reinforced visually with colorful, engaging illustrations and photographs—makes the science accessible. The strong metabolism coverage, clinical flavor, and critical-thinking approach to understanding science and nutrition research make this a text that will also prepare nutrition majors and other science majors for their future studies and careers. These students will discover that this text ties together information that they have studied in chemistry, physiology, biology, and biochemistry courses.

Nutrition: Science and Applications, Fourth Edition, is intended as an introductory text for

This up-to-date text includes the most recent recommendations from the DRIs, Dietary Guidelines, and MyPlate, as well as the food label changes proposed by the FDA. The text is extensively referenced from current literature. Recent concerns in nutrition science, such as nutritional genomics, the dual epidemics of obesity and diabetes, controlling world hunger, the risks and benefits of genetically modified foods, and the nutritional impact of dietary supplements, are discussed. The examples used throughout the text reflect the diverse ethnic and cultural mix of the American population.

Deffrey Coolidge/Getty Images, Inc. Cathohydrate (starch)

Critical Thinking Enhances Problem-Solving Skills

Nutrition: Science and Applications takes a critical-thinking approach to understanding and applying human nutrition. Like other introductory texts, it offers students the basics of nutrition by exploring the nutrients, their functions in the body, and sources in the diet. But its unique critical-thinking approach gives students an understanding of the "whys" and "hows" behind nutrition processes and explores the issues that surround nutrition controversies. Within each chapter, separate Critical Thinking exercises introduce nutrition-related problems. They then walk students through the process of first finding the facts, and then applying the logic needed to find solutions to the problems and to make healthy food and nutrition decisions. Application exercises, found online, ask students to use this same process of logical scientific inquiry, along with the information in the chapter, to analyze, modify and/or plan diets that promote health and reduce the risk of nutrient deficiencies and nutrition-related chronic diseases. "Think Critically" and "Analyze the Data" questions accompany many of the illustrations and photographs in the text and appear at the end of special features such as Debate, Off the Label, and Science Applied. These are designed to promote critical thought and focus student attention on the information in visuals or discussed in the features. This critical-thinking approach gives students the tools they need to bring nutrition out of the classroom and apply the logic of science to their own nutrition concerns—both as consumers and as future scientists and health professionals.



Integrated Metabolism Reinforces Understanding

Nutrition: Science and Applications is distinctive in its integrated approach to the presentation of nutrient metabolism. Metabolism is one of the most challenging topics for students, but a knowledge of metabolism is critical for understanding how nutrients function and impact human health. The text includes a comprehensive discussion of metabolism as it applies to each of the energy-yielding nutrients, shows how the micronutrients are involved, and then ties it all together in discussions of energy balance and fueling physical activity. The presentation differs from that in other texts, however, in integrating discussions of metabolism throughout appropriate chapters. This approach makes metabolism more manageable and



memorable for students because it presents material in smaller segments and highlights its relevance to the nutrient being discussed. It also reinforces understanding of metabolic processes by revisiting key concepts with each nutrient and adding relevant new information. *Nutrition: Science and Applications* introduces a simple overview of metabolism in Chapter 3 and then builds on this base with more complex discussions in Chapters 4 through 10. For example, the discussion of carbohydrate metabolism in Chapter 4 presents the basics of glucose metabolism. This information is reviewed and augmented in chapters on lipids, proteins, micronutrients, energy balance, and exercise. Each discussion of metabolism is highlighted by the metabolism icon. To tie the concepts together, the illustrations use the same basic diagram with new information superimposed over familiar portions to demonstrate how each nutrient fits into the process. The nutrients and steps of metabolism are also color coded for easier recognition. Students or instructors who want to cover metabolism as a separate topic will find a slightly more in-depth summary online in Focus on Metabolism.



Integration of Health and Disease Relationships Holds Interest

Can I help my mom manage her blood cholesterol?

Why have I gained 10 pounds?

What should I eat to reduce my risk of cancer?

How can I change my diet to better support my athletic training?

These are some of the questions students want answered when they enroll in nutrition classes. To answer these and other health-related questions and to fuel student interest continuously, discussions of the relationships among nutrition, health, and disease are integrated throughout the text. The integration helps students recognize that a nutrient's function in the body is related to its role in health and disease. For example, just as discussing goiters in the section on iodine is logical and piques interest, so is discussing diabetes with carbohydrates, osteoporosis with calcium, and hypertension with sodium. Covering nutrition-related chronic conditions with the topic or nutrient most related to the issue continuously reinforces the applicability of nutrition science to the students' lives, and also helps them appreciate how and why their diet affects their health.



Mike Goldwater/Alamy Limited

The Dietary Pattern, Not Individual Foods, Is the Focus

Nutrition: Science and Applications presents the message that each food choice makes up only a small part of your total diet and that it is the overall dietary pattern that determines the healthfulness of your diet. Each of the macronutrient chapters begins with a section that discusses the role of that nutrient in the diet—factors that affect our intake and how different food sources of each nutrient may make very different contributions to the diet. For example, a less-processed choice, such as whole-wheat bread, provides a more nutrient-dense source of carbohydrate than a slice of chocolate cake. However, this does not mean you can never have chocolate cake. The text emphasizes that there are no "bad" foods as long as the sum of food choices over a period of days or weeks makes up a healthy overall dietary pattern. To reinforce this, these chapters end with a discussion of how to meet your need for that specific nutrient while taking into consideration other dietary recommendations that promote health.

© Spaces Images/SuperStock



Distinctive Features

This text includes a number of features that both spark student interest and help them learn the basics of nutrition.

Chapter Outline

This brief outline of the chapter's content gives students and instructors an overview of the major topics presented in the chapter.

Case Study

Each chapter begins with a short case study. These health- and disease-oriented vignettes help spur student curiosity and provide a taste of some of the concepts to be explained in the chapter. For example, the case study for Chapter 6 describes the challenges a college student faces in choosing and meeting his nutrient needs with a vegan diet. The Chapter 10 case study recounts the story of an athlete who experienced dehydration during an Olympic marathon. The case study in Chapter 9 discusses a baby diagnosed with vitamin D deficiency. These intriguing and entertaining stories link the material in the chapter with everyday health and disease issues. The chapter content then helps students understand the issues associated with each case.



Proteins and Amino Acids

- 6.1 Protein in Our Food Sources of Protein in Our Diet How Protein Sources Impact the Overall Diet 6.2 Protein Molecules
- Amino Acid Structure
- 6.3 Protein in the Digestive Tract Protein Digestion Amino Acid Absorption Why Undigested Protein Can Cause Food Allergies
- 6.4 Amino Acid Functions in the Rody Proteins Are Continually Broken Down and Resynthesized How Amino Acids Are Used to Synthesize Proteins Synthesis of Nonprotein Molecules How Amino Acids Provide Energy
- 6.5 Functions of Body Proteins
 - How Proteins Facilitate and Regulate Body Processes
- 6.6 Protein, Amino Acids, and Health Protein Deficiency Protein Excess Protein and Amino Acid Intolerances
- 6.7 Meeting Recommendations for Protein Intake How Protein Requirements Are Determined Protein Recommendations Translating Recommendations into Healthy Diets
- 6.8 Vegetarian Diets What Are the Benefits of Vegetarian Diets? Why Some Nutrients Are at Risk of Deficiency in Vegetarian Diets How to Plan A Healthy Vegetarian Diet

Elliot thinks that it will be better for his health if he stops eating animal products. He is a college student who eats some of his meals at the dining halfs and cooks his other meals. He doesn't know much about nutrition, but he knows that the dining halls offer vegetarian choices at every meal. What he doesn't realize is that, although their vegetarian meals don't contain meat, many contain eggs and dairy products. He had planned to eliminate these from his diet as well as meat.

In starting his new eating plan, Elliot thought breakfast would be easy, but as he

poured himself a bowl of cereal, he realized that milk was an animal product so he made a note to pick up some soymilk. He decided on toast instead, and since the butter he had in note to pick up some soymik. He decided on toast instead, and since the outer ne had in the refrigerator was an animal product, he had peanul butter on his toast. He likes cream in his coffee, but when he read the label on his nondairy creamer he was astonished to find that it contained milk protein. Tomorrow he will use soymik in his coffee. For funch he has a veggie and cheese sub, without the cheese. This meal wasn't very filling, so on the way home he bought a big bag of chips—at least these didn't contain any animal products.

For dinner that night the dining hall had vegetarian lasagna, but it was full of cheese he is that down easts with mariners super and a saled lor cream for descent was cut so he is that down easts with mariners super and a saled lor cream for descent was cut so he

For unmer use improvement and a saled, lee cream for dessert was out so he opted for a slice of apple pie once he was assured it didn't contain any animal products. By the end of the day, he was frustrated and hungry and wondered whether his vegan diet would provide enough protein and other nutrients to keep him healthy.















Outcome

Outcome, appearing at the end of each chapter, completes the case study stories begun in the chapter introduction. For example, the outcome at the end of Chapter 6 describes how the student is able to find more varied vegan choices once he understands complementary proteins and recognizes the variety of healthy ethnic vegan choices that are available to him. The outcome in





OUTCOME

Elliot did some reading about vegan diets that helped him understand the plant food combinations that would give him enough protein and other nutrients to meet his needs. He now knows that his peanut butter and toast breakfast is an inexpensive source of complementary proteins. He continues to explore the variety of vegan options offered at ethnic restaurants. The Chinese take-out place near campus has a tasty tofu and vegetable stir-fry and the Indian restaurant offers a number of vegan options that contain lentils or chickpeas with rice or naan (a type of Indian bread). At home he eats lots of salads and vegetables with rice. After spending a little extra time at the grocery store, he discovers almond and rice milks in addition to soymilk that are options for his cereal and coffee. He also discovers vegan prepared foods such as veggie burgers and frozen enchiladas. All these choices give him a varied diet that provides plenty of protein, vitamins, and minerals, and has less saturated fat and more fiber than his former diet. He now knows how to easily find foods that fit in with his vegan diet. He is enjoying his meals and feels good about the health benefits of his diet.

Chapter 9 describes how the vitamin D deficiency is treated and can be prevented. These "outcomes" review concepts covered in the chapter and illustrate the application of nutrition knowledge to clinical situations.

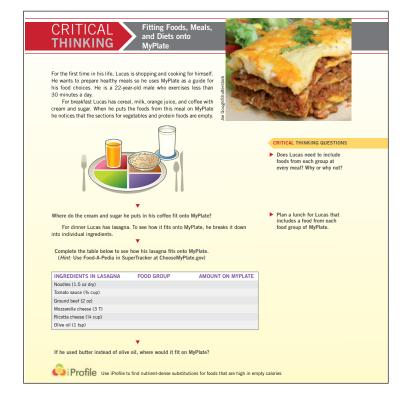
Learning Objectives

Each chapter section begins with one or more learning objectives that indicate, in behavioral terms, what the student must be able to do to demonstrate mastery of the material in the chapter.

4.4 Carbohydrates in the Body

LEARNING OBJECTIVES

- Name the main function of glucose in the body.
- Discuss factors that affect blood glucose levels after eating and when fasting.
- Describe the steps involved in metabolizing glucose to produce ATP.
- Explain how metabolism changes when carbohydrate is limited.



Critical-Thinking

These exercises, which appear in each chapter, ask students to use critical thinking to make decisions and solve problems regarding nutrition. They help students apply their nutrition knowledge to everyday situations by presenting a nutrition-related problem and then asking a series of fact-finding and critical thinking questions that lead the student through the logical progression of thought needed to collect information and solve the problem. Many of these exercises focus on modifying a diet to reduce disease risk or maintain health. For example, the exercise in Chapter 2 focuses on how the food choices of a 22-year-old man can fit on MyPlate and how to use this tool to plan a healthy diet. In Chapter 11, Critical-Thinking takes students through the process of assessing the risk of osteoporosis and modifying a diet to increase calcium intake.


Looking for lean meat? Most fresh meats (whole cuts and ground and chopped products) are required to have a Nutrition Eacts label on the nackage or have the equivalent nutrition information displayed nearby, but the information related to fat content can still be misleading.⁷³ Understanding the terminology can help you choose meats that will fit into your diet plan.

The terms "lean" and "extra lean" describe the fat content of packaged meats such as hot dogs and lunch meat, as well as fresh meats such as pork chops and steaks. "Lean" means the meat contains less than 10% fat by weight, and "extra lean" means it contains no more than 5% fat by weight. Ground beef is an exception to these labeling rules. The USDA allows ground beef to be labeled "lean" even if as much as 22% of its weight is fat. To further complicate your shopping, the amount of fat in ground beef labeled "lean" and "extra lean" can vary from store to store.

You can still figure out how much fat is in lean ground beef because ground meats labeled "lean" or "extra lean" must indicate the actual percentage of fat versus lean by stating that it is a certain "% lean" and "% fat" (see figure). So a package of ground beef like this one that is 85% lean and only 15% fat looks like a good choice. But these percentage claims can be mis-

leading. "Percent lean" and "percent fat" refer to the weight of the meat that is lean or fat. So in a meat that is 85% lean, 85% of the weight is lean tissue and 15% of the weight of the meat is fat, so there are 15 g of fat in 100 g (3.5 oz) of raw hamburger. This is a relatively small percentage by weight, but because fat contains 9 kcal/g, the fat contributes 63% of the calories in the meat (see pie charts).

Should you pass on the ground beef and select ground tur-key instead? Check the label. If the package is labeled "ground



turkey," it may contain skin and leg meat and actually have more fat (about 15 to 20% by weight) than lean ground beef. Only poultry labeled "ground turkey (or chicken) breast" is made with just the lean breast meat and contains only about 3% fat by weight.

THINK CRITICALLY: If you want to purchase ground beef that fits the definition of "lean" meat, what "% lean" should you look for on the label?

Off the Label

"Off the Label" boxes present in-depth information on food, supplement, and even drug labels. Off the Label is designed to show students how to use labels to make wise choices. For example, the Off the Label in Chapter 4 shows how to use the ingredient list to choose whole-grain products and avoid foods that are high in added sugars. The one in Chapter 9 helps students use the information on Supplement Facts labels to make safe supplement decisions, and in Chapter 10, the Off the Label box discusses the sodium and potassium content of packaged foods and shows students how to use food labels to select foods that are low in sodium and high in potassium.

Science Applied

These boxed features included in every chapter focus on research studies that are key to our current knowledge of nutrition and our understanding of nutrition-related diseases. These help students appreciate how science is done and how the results apply to our understanding of nutrition and medicine. For example, the Science Applied in Chapter 8 discusses how studying the niacin-deficiency disease pellagra led to the enrichment of grains, and in Chapter 9 it describes how studying a bleeding disorder in cattle led scientists to a better understanding of vitamin K and coagulation. Other Science Applied topics include how weightlessness in space contributes to our grasp of osteoporosis, how the discovery of the leptin gene enhanced our understanding of the genetics of body weight regulation, and how the discovery of LDL receptors, which help remove LDL cholesterol from the blood, led to medications to treat high blood cholesterol.









When John Glenn became the first American to orbit the Earth in 1962, there was little concern about the effect his five-hour flight would have on his bones. But by 1997, when Shannon Lucid spen 188 days aboard the Russian Mi. space station, the effect of weightlessness on bone health had become a serious concern. Weight-bearing activities such as walking, jogging, and weight training are important for the maintenance of bone health Under the force of Earth's gravity Under the force of Earth's gravity, these activities mechanically stress the bones, and this stimulates the deposition of calcium. When an astronaut goes into space, weight-lessness eliminates this stimulus, calcium no longer accumulates in bone, and that present in bone upon leaving Earth's gravitational field begins in the rest of the body. This may lead to kidney stones and calcification of the soft tissues.²³ Unless bone loss in space can be prevented, prolonged space flights may not be possible.



NASA astronaut Dan Burbank exercises using the advanced Resistive Exercise Device (aRED) in the *Tranquility* node of the International Space Station

bone loss was found in weight-bearing parts of the skeleton: the lower vertebrae hips, and upper femur—the same areas at risk for fracture in osteoporosis.²⁷ Once the astronauts returned to Earth, calcium loss slowed, but even after six months, bone mass in most subjects had not completely recovered.²⁸ Biochemical measures indicate that the bone loss that occurs during space flight is due to an increase in bone resorption and decreased intestinal cal-cium absorption.^{23,25} The decrease in cal-cium absorption is likely due to low levels of vitamin D from insufficient dietary intake and lack of ultraviolet light exposure during space flight.²⁵

In 2000, the first crews occupied the International Space Station, which was equipped with special resistance exercise equipment. The diet aboard the station provides 1000 to 1200 mg of calcium/day, as is recommended on Earth. Crews on Skylab consumed only about 900 mg/day 29 It has also been determined that supple levels during a six-month space mission

THE SCIENCE

Information on bone loss in space has been 60 years. Studies done in the 1960s and early 1970s during the Gemini and Apollo space missions first showed that astronauts lost calcium from their bones during space travel. Skylab missions then offered an opportunity to study the effects of more extended periods in zero gravity. In one study, nine astronauts maintained a constant dietary intake and made continuous urine and fecal collections for 21 to 31 days before their flight, during their *Skylab* missions, and for 17 to 18 days after returning to Earth. The results showed that urinary calcium losses were increased during the flight. These losses occurred despite vigorous exercise regimens while in flight and were comparable to losses seen in normal adults subjected to prolonged bed rest.²⁴

In the 1990s, the Mir space station provided an opportunity for long-duration studies of bone metabolism in space dual-energy X-ray absorptiometry (DXA) scans of astronauts and cosmonauts revealed that bone mineral density was decreasing at a rate of about 1.0 to 1.5% per month. 26 The most significant

THE APPLICATION

By combining good nutritional intakes with heavy resistance exercise using a treadmill, cycle, and high-load resistance exerc devices (see photo), astronauts aboard the International Space Station were able to maintain their bone mineral density at pre-flight levels.³⁰ This occurred because the regimen increased bone formation. It failed, however, to decrease the space flight-induced hone resoration, leaving concerns about hone strength. Studies on astronauts continue to investigate other nutritional factors that affect bone metabolism such as omega-3 fatty acid intakes and appropriate levels of vitamin K, sodium, and protein.29 What is optimal for bone health in space may be different from what best for a healthy person living on Earth, but may be applicable to special populations at increased risk of bone loss. Understanding how to optimize nutrient intake and exercise patterns for bone mineral retention during long space flights will not only enhance our potential for space exploration, but also help people who are at risk of bone loss due to prolonged bed rest because of surgery serious illness, or complications of pregnancy and those who are experiencing immobilization of some part of the body because or experiencing immobilization of some part of the body because stroke, fracture, spinal cord injury, or other chronic conditions.

Debate

The "Debate" features are essays that explore controversial nutrition issues and ask students to think critically about them. Both sides of the issues are presented and then Think Critically questions at the end ask students to integrate and evaluate the information presented. Debates address topics such as "How Involved Should the Government Be in Your Food Choices?" "Is There a 'Best' Diet for You?" "Should You Be Gluten Free?" "Should You Avoid High-Fructose Corn Syrup?" "Is Surgery a Good Solution to Obesity?" and "The Highs and Lows of High-Protein Diets."

DEBATE

How Involved Should the Government Be in Your Food Choices?

The typical U.S. diet is not as healthy as it could be. Poor dietary habits in the United States have resulted in an unfit. unhealthy nation. Our overin-dulgence has contributed to our high rates of obesity, diabetes, high blood pressure, and heart disease.⁴ This is the concern not only of the individuals whose lives it affects but also of the government. The dollar cost to our health-care system is huge; half of the \$147 billion per year the United States spends on obesity comes from government-funded Medicare and Medicaid.⁵ Government concern is not just financial. The fact that almost one in four applicants to the military is rejected for being over weight is suggested as a threat to national security and military readiness.⁶ So, who is responsible for our unhealthy diet, and who should be responsible for changing what we eat?



New York City officials tried unsuccessfully to prohibit from selling sugar-sweetened beverages larger than 16 oz.

increase subsidies for fruits and vegetables, making them less expensive. Another is to control what can be sold. For example, in 2013 New York City's Board of Health attempted to prohibit the sale of sugar-sweetened drinks in cups larger than 16 ounces (oz) (see photo). The courts overturned the ban on the grounds that it exceeded the Board of Health's regulatory authority. Other suggestions to change the food environment rants away from schools and limitations on the types of foods advertised on children's television. All these ideas have pros and cons, and none will absolve individuals of the responsibility for getting more exercise and making healthier food choices. Opponents of government involvement believe such regula-tion is an infringement on personal freedom and suggest that

making it more expensive, and

nation, some argue that the government should be more involved in directing our dietary choices. Proponents of more government involvement in our food choices suggest that our food environment is the cause of our unhealthy eating habits. Obesity expert Kelly Brownell believes that environment plays a more powerful role in determining food choices than does per-sonal irresponsibility. Brownell and other proponents of government intervention argue that the government should treat our noxious food environment like any other public health threat and develop programs to keep us safe and healthy. Just as government regulations help to ensure that our food is not contaminated with harmful bacteria, laws could ensure that what you order at a restaurant will not contribute to heart disease or cancer. Unfortunately, unlike bacteria, individual foods are difficult to classify as healthy or unhealthy. Almost all food has some nutritional benefits, and arguments are ongoing as to what is a "iunk food" and what we should add or subtract from our diets. However, many people believe there are things that could be done to ensure healthier choices.

One option to encourage healthier choices suggested by

proponents of government intervention is to tax junk food,

healthier food more available and affordable. Many food com-panies have already responded to the need for a better diet; General Mills and Kellogg's offer whole-grain cereals. And the giant food retailer Wal-Mart is working with suppliers to reduce the amount of sodium and added sugar and eliminate *trans* fat from packaged foods. Our current food environment makes unhealthy eating easy

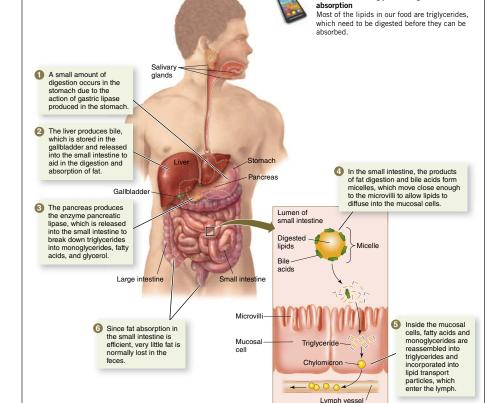
Opportunities for fatty, salty, and sweet foods are available 24/7, and the portions offered are often massive. To preserve our public health, the United States needs to change the way it eats. This change could be driven by government regulations and taxes, it could come from changes in the food industry, or it could come from individuals taking more responsibility for their choices and their health. A synergy of policy intervention, industry cooperation, and personal efforts is likely needed to

individuals need to take responsibility for their actions. They

propose that the food industry work with the public to make

THINK CRITICALLY: Do you think restricting the size of sodas sold will help curb obesity? Why or why not?

FIGURE 5.9 Triglyceride digestion and



Process Diagrams

Sometimes the hardest part of understanding a graphic is knowing where to start. To help students comprehend the more complex illustrations, each step in the process depicted is numbered and includes a narrative describing what happens. Process diagrams help students reduce intimidating topics such as digestion and absorption, metabolism, and lipid transport to a series of easy-to-follow steps.

Chapter Summary

Each chapter ends with a summary that highlights important concepts addressed in each section of the chapter.

Focus On

The text includes six Focus On "mini-chapters": Focus on Alcohol, Focus on Eating Disorders, Focus on Phytochemicals, Focus on Dietary Supplements, and Focus on Biotechnology are in the printed text, and Focus on Metabolism is available online. Those in the text discuss topics of great interest to students that are not necessarily part of the core curriculum in nutrition. For example, eating disorders have nutritional symptoms but are really psychological disorders; alcohol is consumed in the diet and affects nutrient metabolism, but is not itself a nutrient; and herbal supplements are not nutrients but may affect health and are sold alongside vitamin and mineral supplements. To provide adequate coverage of these fascinating topics, they are discussed in separate Focus On sections. These sections allow instructors to cover this material or skip it if they feel it is not pertinent to their curriculum. The online Focus on Metabolism is provided for those who want to cover nutrition and metabolism in one chapter rather than, or in addition to, integrating it throughout the text.






FIGURE F5.1 Chimera
Boyer and Cohen called the small loops of bacterial DNA that contain DNA from another organism chimeras, after a mythical firebreathing beast that is a mixture of a lion, a goat, and a serpent.

In 1909, British physician Archibald Garrod hypothesized that genes might be involved in creating proteins. By 1966, investigators had deciphered the genetic code, which links the information in DNA to the synthesis of proteins. The proteins made affect the traits that an organism exhibits. Then, in 1972, a discussion between Dr. Stanley Cohen of Stanford University and Dr. Herbert Boyer of the University of California at San Francisco led to the birth of genetic engineering. They brought together the information needed to allow genetic instructions from one organism to be inserted into another. Cohen's laboratory had been studying how bacterial cells take up small loops of DNA. Boyer had been studying enzymes that could cut DNA at specific locations and paste it back together again. Cohen and Boyer realized that fragments of DNA could be introduced into bacterial cells using the procedure developed in Cohen's lab (Figure F5.1). As the bacteria multiplied, so would the new piece of DNA—making copies, or clones. These techniques for recombining DNA from different sources and cloning it are the basis for

Margin Features

The text includes a number of features that are placed in the margin. These aid comprehension, enhance interest, and point out where particular types of information can be found.

Definitions of New Terms

New terms are highlighted in bold in the text and defined in the margin, providing easy access to new terms as they appear. These and other terms are included in an extensive glossary at the back of the text.

Carbohydrate Digestion and Absorption

Digestion of carbohydrate begins in the mouth, where the enzyme salivary amylase starts breaking starch into shorter polysaccharides. The majority of starch and disaccharide digestion occurs in the small intestine. Here, pancreatic amylases complete the job of breaking down starch into disaccharides and oligosaccharides. The digestion of disaccharides and oligosaccharides is completed by enzymes attached to the microvilli in the small intestine (Figure 4.9). Here maltose is broken down into two glucose molecules by the enzyme maltase, sucrose is broken down by sucrase to yield glucose and fructose, and lactose is broken down by lactase to form glucose and galactose. The resulting monosaccharides—glucose, galactose, and fructose—are then absorbed and transported to the liver via the hepatic portal vein.

lactase An enzyme located in the microvilli of the small intestine that breaks the disaccharide lactose into glucose and galactose.

iProfile Icons These show students where they can use the iProfile software to answer a nutrition-related question.



Video Icons These icons appear by topics that students can explore further by watching a BBC, **New York Times**, CBS, or Voice of America video in WileyPLUS Learning Space.



i Profile

Metabolism Icons These highlight discussions of how each nutrient fits into the metabolic processes of nutrition.



Life cycle Icons These highlight discussions of the differences in nutritional requirements, concerns, and effects at different life stages. This information helps students understand how nutrient requirements are affected by life stage as well as offering information relevant to students in all phases of life. **Life cycle** nutrition is also covered in depth in Chapters 14, 15, and 16.



Hear This Illustration Icons These indicate important figures with accompanying audio files within WileyPLUS Learning Space. Narrated tutorials help students understand more complex topics while they review these figures.




New to This Edition

Most Current Information

As the science of nutrition continues to evolve *Nutrition Science and Applications* evolves with it, to include the most up-to-date information, terminology, and ways of thinking about nutrition. The entire text has been updated and re-referenced to reflect the most current nutrition science and guidelines. More information on the emerging science of nutritional genomics, nutritional programming, the recognition of non-celiac gluten sensitivities, and the role of the intestinal microbiota in human health has been added. Current recommendations in nutrition, such choosing a plant-based diet and reducing added refined sugars have been integrated into discussions of diet and health and advances in our understanding of biotechnology and the effect of our food environment on the incidence of non-communicable nutrition-related diseases has been addressed. The most recent information is included on the prevalence of obesity and undernutrition as well as programs such as Healthy People 2020 and the United Nations 2015 Sustainable Development Goals that target improving health and nutrition.

2015–2020 Dietary Guidelines

This up-to-date text includes the recommendations of the 2015–2020 Dietary Guidelines for Americans, which are described in Chapter 2 and addressed in all applicable subsequent chapters.



Food Labeling

The FDA has proposed updates to the Nutrition Facts labels we see on most packaged foods. Coverage of this topic in Chapter 2 compares the current food label to the proposed Nutrition Facts label. The relevance of these proposed changes is also addressed in all applicable subsequent chapters. Although these labels have not been adopted, they offer a launching pad for student discussion and critical thinking regarding the purpose of food labels and the effectiveness of current food labels in providing consumer guidance, and how best to present nutrition information about individual foods to consumers.

In addition to this information on the labeling of packaged foods, the most up-to-date information on the calorie labeling of foods sold at restaurants and in vending machines is included.

New Health Management Guidelines

Recently published guidelines for the management of cardiovascular disease, blood pressure, and overweight and obesity have been integrated into Chapters 5, 10, and 7, respectively. New diagnostic criteria for eating disorders are included in Focus on Eating Disorders and new diagnostic criteria for alcohol use disorder, commonly known as alcoholism, are included in Focus on Alcohol. The World Health Organization's infant growth charts, which are now recommended for infants in the United States, are included in Chapter 14. The recommendations of the Healthy Hunger-Free Kids Act regarding school lunch standards are discussed in Chapter 15, and new recommendations on protein intake in older adults to minimize lean tissue loss are included in Chapter 16. Updated guidelines for fish consumption for children and pregnant women are discussed in Chapter 17.

Choice (Exchange) Lists

The Choice Lists, which update and replace the Exchange Lists, are discussed in Chapter 2, and revisited in Chapters 4, 5, and 6, which address the energy-yielding nutrients, and with energy balance in Chapter 7. The complete Food (Exchange) Lists are provided in the online appendices.

New and Updated Features

Many of the Debate, Off the Label, and Science Applied features in the Fourth Edition, have been amended and updated and new topics have been introduced. The chapter Case Study introductions and Outcome stories have been gently edited to make them more student friendly.

A few new Debate topics have been introduced and all have been revised to include the most up-to-date science. The Chapter 1 Debate, "Is There a 'Best' Diet for You?" which focuses on the new science of nutritional genomics, has been rewritten and new art added to enhance student understanding of this topic. The Chapter 3 Debate, "Should You Be Gluten Free?" has been updated to include a discussion of non-celiac gluten sensitivity. A new Debate on coconut oil, "Coconut Oil: Does a Tablespoon a Day Keep the Doctor Away?" has been included in Chapter 5 to highlight the conflicting information about this type of lipid. The Chapter 12 Debate, "Antioxidant Supplements: Helpful or Harmful?" has been rewritten and new art added to explain the concept of oxidative stress. The Chapter 6 Debate, "The Highs and Lows of High-Protein Diets," has been revised to provide the most current information on the risks and benefits of high-protein diets.

A few of the Off the Label features are new, and most have been updated to include the proposed label changes. In Chapter 1, a new Off the Label "Beware of Misleading Claims"



focuses on how manufacturers use label claims to promote product sales. In Chapter 7, the Off the Label has been revised to highlight the proposed changes in serving sizes and how the number of calories is presented on the label and in Chapter 11, a new Off the Label, "How Much Calcium Is in Your Yogurt?" shows changes in the presentation of micronutrients on the proposed label.

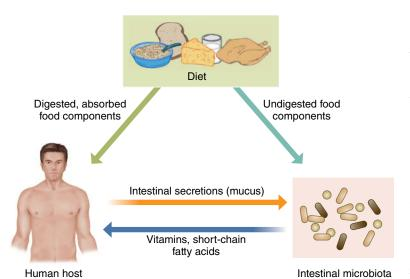
Where appropriate, the Science Applied features have been revised to include continued advances in science. For example, in Chapter 16, "Eat Less–Live Longer" has been updated to include the most recent research on calorie restriction. In Chapter 11, "Bones: Lost in Space" includes information on advances in nutrition and exercise regimens for astronauts aboard the International Space Station.

Improved Critical Thinking Exercises

Critical Thinking topics have been refined and the design modified slightly to distinguish fact-gathering questions from those that require true critical thinking. Critical thinking is a process that challenges an individual to use reflective, reasonable, rational thinking to gather, interpret, and evaluate information in order to derive a judgment. These exercises start by giving students background information and identifying a nutritional problem. Students then use the clinical data provided, such as blood cholesterol values, body weight, or diet records, to first gather information and then answer a series of critical-thinking questions to explore and solve the problem.

In addition to refining the critical thinking in these exercises, many of the Think Critically questions linked to art and special features have been refined and Analyze the Data questions have been added to enhance students' ability to analyze the information presented in graphs and charts.

New and Improved Art



In Nutrition: Science and Applications, Fourth Edition, the new art program introduced in the previous edition continues to be improved and refined to enhance clarity, understanding, and visual appeal. New illustrations and photographs have been added to enhance student understanding and make important visual points. For example, Chapter 1 includes two new graphs: one showing how the amount of time we spend cooking has changed since 1965 and another showing how eating breakfast away from home impacts overall diet quality. Additional new art in Chapter 1 helps illustrate the science of nutritional genomics. In Chapter 2, the figure on healthy dietary patterns has been updated to include vegetarian dietary patterns and the proposed Nutrition Facts label has been added so it can be compared to the current label. In Chapter 3, new

art helps students understand the role of the intestinal microbiota in overall health. Chapter 6 introduces an illustrated table to distinguish different types of vegetarian diets and a new illustration to show how to use MyPlate to plan vegetarian and vegan diets. Chapter 7 includes the most recent obesity map, a new figure to illustrate the role of nonexercise activity thermogenesis (NEAT) in regulating body weight, and a new decision tree illustration for determining who should lose weight based on the most recent guidelines for the treatment of overweight and obesity. Chapter 12 has new art in the Debate to illustrate oxidative stress. New art in Chapter 13 highlights the relationship between nutrition, physical activity, and health and new art in Chapter 18 illustrates the impact of infectious disease on child deaths and the impact of noncommunicable diseases on a population's productivity.

Chapter-by-Chapter Overview



CHAPTER 1—"Nutrition: Food for Health," begins by discussing why we eat what we do, how the American diet has changed, and how healthy it is. It emphasizes that food choices affect current and future health. This chapter provides an overview of the nutrients and their roles in the body, and defines the basic principles of balance, variety, and moderation that are key to a healthy diet. It also introduces the scientific method and the steps students need to follow to sort accurate from inaccurate nutrition information.

CHAPTER 2—"Nutrition Guidelines: Applying the Science of Nutrition," takes the science out of the laboratory and shows how advances in nutrition knowledge have been used to develop the Dietary Reference Intakes (DRIs), the *Dietary Guidelines for Americans*, and tools for diet planning, including MyPlate, food labels, and Choice (Exchange) Lists. The final section of this chapter discusses how these and other tools can be used to assess the nutritional health of populations and individuals.

CHAPTER 3—"Digestion, Absorption, and Metabolism," discusses how food is digested, how nutrients from foods are absorbed into the body and transported to the cells where they are broken down to provide energy or used to synthesize structural or regulatory molecules, and finally how wastes are removed. This chapter provides an overview of metabolism that serves as a launching pad for the more detailed metabolism information presented in subsequent chapters.

CHAPTER 4—"Carbohydrates: Sugars, Starches, and Fiber," begins with a discussion of the sources and types of carbohydrates in our food. The chapter discusses carbohydrate digestion, absorption, and metabolism and the functions of carbohydrates in the body. The health impact of refined grains and added sugar versus whole grains and unrefined sources of sugars are discussed. The role of dietary carbohydrate in the management of health conditions such as diabetes, dental caries, obesity, heart disease, diverticulosis, and colon cancer are discussed. The chapter ends with a discussion of how to choose a diet that meets carbohydrate recommendations.

CHAPTER 5—"Lipids: Triglycerides, Phospholipids, and Cholesterol," discusses the basics of lipid digestion, absorption, transport, and metabolism, and explains how lipids function in the body. The discussion on fats in our food addresses the sources of fat in our diet and points out that Americans are not eating too much fat, but are typically choosing the wrong types of fat for a healthy diet. The chapter also explains the steps involved in the development of cardiovascular disease and discusses the relationship between fat intake and the risk of cardiovascular disease, obesity, and cancer. The chapter ends with a discussion of how to choose a diet that meets lipid recommendations.

FOCUS ON ALCOHOL discusses alcohol metabolism, the health risks associated with excessive alcohol consumption, and the health benefits associated with moderate intake.

CHAPTER 6—"Proteins and Amino Acids," discusses animal and plant sources of protein and points out that either plant or animal proteins can meet protein needs, but these protein sources bring with them different combinations of nutrients. In addition to discussing protein digestion, absorption, and metabolism, the chapter explains how amino acids are

used for protein synthesis and the functions of the proteins synthesized in the body. The chapter includes information on protein deficiency and excess and recommendations on meeting protein needs and planning healthy vegetarian diets.

CHAPTER 7—"Energy Balance and Weight Management," discusses the obesity epidemic and its causes, and the effects of excess body fat on health. The chapter explains energy balance and shows how small changes in diet and behavior can alter long-term energy balance. The most up-to-date information on how body weight is regulated and the role of genetic versus environmental factors in determining body fatness is covered. The chapter includes recommendations for healthy body weight and composition and equations for determining energy needs. It also discusses weight-loss options that range from simple energy restriction to the most common surgical approaches.

FOCUS ON EATING DISORDERS includes a comprehensive discussion of the different types of eating disorders, their causes, consequences, and treatment. This Focus also addresses the sociocultural factors that influence body ideal as well as what to do to help a friend or relative that you suspect has an eating disorder.

CHAPTER 8—"The Water-Soluble Vitamins," begins with a general overview of the vitamins—where they are found in the diet, factors affecting their bioavailability, and how they function. Each of the B vitamins and vitamin C is then discussed individually, providing information on sources in the diet, functions in the body, impact on health, recommended intakes, use as dietary supplements, and potential for toxicity. This chapter also discusses choline, a substance that is not currently classified as a vitamin but one for which DRIs have been established.

CHAPTER 9—"The Fat-Soluble Vitamins," introduces the fat-soluble vitamins within the context of the modern diet and then presents each one with a discussion of its sources in the diet, functions in the body, impact on health, recommended intake, use as a dietary supplement, and potential for toxicity. The chapter ends with a discussion of who needs vitamin and mineral supplements and how to choose them.

FOCUS ON PHYTOCHEMICALS discusses the role of phytochemicals in nutrition and health. These substances are not dietary essentials but can positively impact health. Different categories of phytochemicals are presented, along with a discussion of how to maximize their intake.

CHAPTER 10—"Water and the Electrolytes," addresses water, a nutrient often overlooked, and sodium, potassium, and chloride, because they help regulate the distribution of body fluids. This chapter presents information on where these nutrients are found in the diet and describes their functions in the body and their relationship to health and disease. A discussion of hypertension illustrates the importance of sodium, potassium, and other minerals and dietary components in blood pressure regulation. Advances in our understanding of how dietary patterns affect hypertension are stressed in a discussion of the DASH diet, a dietary pattern that has been shown to lower blood pressure.

CHAPTER 11—"Major Minerals and Bone Health," provides an overview of the minerals and discusses the remaining major minerals, calcium, phosphorus, magnesium, and sulfur. Their functions in the body and availability in the diet as well as their relationship to health and disease are addressed. Because most of these play an important role in bone health, this chapter also includes a section on the relationship between nutrition, bone health, and the development of osteoporosis.

CHAPTER 12—"The Trace Minerals," discusses the trace minerals in a format similar to that used for other micronutrients. Emphasis is placed on the unique roles of some minerals as well as the similarities that some have in their functions and the interactions among them. Discussions of the health issues related to these nutrients help create interest, as do discussions of the pros and cons of trace mineral supplements.

FOCUS ON DIETARY SUPPLEMENTS targets dietary supplements that contain substances other than micronutrients. Micronutrient supplements are discussed in depth in Chapters 8 through 12 with the appropriate nutrient, but many of the supplements Americans are taking include ingredients that are not vitamins or minerals. This Focus will help students evaluate the benefits and risks associated with supplements containing substances such as coenzyme Q and glucosamine that are found naturally in the body, as well as herbal ingredients such as echinacea.

CHAPTER 13—"Nutrition and Physical Activity," begins by discussing the relationships among physical activity, nutrition, and health. It emphasizes the importance of exercise for health maintenance as well as the impact nutrition can have on exercise performance. Because nutrients fuel activity, this chapter serves as a review of energy metabolism. By this point in the text, students have studied all the essential nutrients, so a complete discussion of the macronutrients and micronutrients needed to generate ATP for various types of activity can be included. An expanded discussion of ergogenic aids for more competitive athletes directs students to use a risk-benefit analysis of these products before deciding whether or not to use them.

CHAPTER 14—"Nutrition During Pregnancy and Lactation," addresses the role of nutrition in human development by discussing the nutritional needs of women during pregnancy and lactation as well as the nutritional needs of infants. The benefits of breastfeeding versus formula feeding are discussed.

CHAPTER 15—"Nutrition from Infancy to Adolescence," begins with a discussion of what American children are eating and how it relates to the rising rates of childhood obesity and other chronic diseases. The chapter discusses the nutrient needs and nutrition-related health concerns of children, from infancy through adolescence.

CHAPTER 16—"Nutrition and Aging: The Adult Years," addresses how nutrition affects health and how the physiological changes that occur with aging affect nutritional needs and the ability to meet them. The impact that chronic disease, medications, and socioeconomic changes have on the risk of malnutrition is discussed.

CHAPTER 17—"Food Safety," discusses the risks and benefits associated with the U.S. food supply and includes information on different types of microbial hazards, chemical toxins, food additives, irradiation, and food packaging. This chapter discusses the use of HACCP (Hazard Analysis Critical Control Point) to ensure safe food and the role of the consumer in selecting, storing, and preparing food to reduce the risk of food-borne illness.

FOCUS ON BIOTECHNOLOGY explains how genetic engineering is used to modify the characteristics of organisms and create new products. It addresses the potential benefits and risks associated with this expanding technology.

CHAPTER 18—"World Hunger and Malnutrition," discusses the coexistence of undernutrition with obesity and other non-communicable diseases due to overnutrition in both developed and developing nations around the world. It examines the causes of world hunger and solutions that can impact the amounts and types of food and nutrients that are available.

Teaching and Learning Resources

WileyPLUS Learning Space

WileyPLUS Learning Space is a new dynamic teaching and personalized learning environment that features your course content intuitively organized—all in one place.

With WileyPLUS Learning Space, students have the opportunity to practice, ask questions, share insights and see how they are doing through self-assessment. Students feel more invested in their learning experience as they participate with course topics and each other in meaningful new ways.

What can students do with WileyPLUS Learning Space?

- Access the complete digital textbook and integrated multimedia resources
- Instantly know what they need to work on from their visual dashboard
- Create a personal study plan
- Assess their progress throughout the course with informative reports
- Participate in class discussions
- Remember what they have learned because they have made deeper connections to the content

What can instructors do with WileyPLUS Learning Space?

- · Assign activities and add their own materials
- Guide students through what's important in the interactive e-textbook by easily assigning specific content
- Set up and monitor collaborative learning groups
- Assess learner engagement
- · Gain immediate insights to help inform teaching with visual reports

Student Resources in WileyPLUS Learning Space

ORION Personalized Practice

ORION asks practice questions to assess student understanding at the objective level and identify areas where more study is needed. This adaptive practice meets students at just above their level in order to keep them challenged, but not frustrated. Adaptive practice includes extensive actionable reports that focus student study in key areas individual to each learner. ORION features a rich question database with nearly 6,000 questions at every level of difficulty on a 100-point, nationally-set difficulty level and all Bloom's levels. All students begin with a unique, short diagnostic quiz that establishes a baseline from which each student develops his own unique path.

Videos

Videos produced by the BBC, CBS, and Voice of America spark discussion and allow students to explore current and relevant topics in nutrition. These videos help students discover relevant and topical issues like diabetes, the local food movement, and gastric bypass surgery.

Video Bites

This new video series features student-focused sketches that explore the impact of day-to-day nutrition choices using real life scenarios. Each video examines a topic germane to one or more chapters and blends up-to-date information with humor to pique student interest, address misconceptions, and spark discussion.

How It Works Animations

Wiley has developed a new set of animations for nutrition students and professors. We surveyed professors across North America to find out what topics were the most difficult to teach and learn and what processes were most essential to the introductory nutrition course. After much research and review, we developed animations on these topics, to make these difficult processes easier for students to understand and bring the process diagrams from the book to life.

Absorption of Nutrients Lipid Transport

Flow of Blood During Absorption Metabolism of Lipids

Digestion and Absorption of Digestion and Absorption of Proteins

Carbohydrates Metabolism of Proteins

Glucose Metabolism Role of B Vitamins in Metabolism

Regulation of Glucose Metabolism

Action of Antioxidants Against Free

Maintaining Normal Blood Glucose Radicals

Levels

How Vitamin C Supports Immune

Blood Glucose Regulation Function

Digestion and Absorption of Lipids Acid-Base Balance

Other Animations

In addition to the How It Works animations, many other animations exist to aid student comprehension. These include: MyPlate, Biology Basics, Visualizing Serving Sizes, and Estimating Portion Sizes.

iProfile 3.0: Assessing Your Diet and Energy Balance

The iProfile dietary analysis program now features improved food searches and is available as a mobile-enabled website. Students can access the new **mobile version** on their phone or tablet to conveniently add items to their food journal throughout the day. This dynamic diet assessment software includes nutrient values for over 50,000 foods, inclusive of many of the most popular food choices of students today, as well as ethnic and cultural choices. It includes a feature that allows users to add foods to the database to keep pace with the ever-growing market of available products. Since exercise is such an important part of energy balance, the software also allows students to track and analyze their physical activity. In addition to the ability to track and analyze food intake and exercise, some distinctive features include serving-size animations, a quick self-quiz, single nutrient reports, recipe builder, and an easy-to-use design.

Games and Activities

New to this edition and embedded in the e-textbook, are activities that require mathematical calculations and critical thinking. Some ask students to compute calories and percentages of the RDA and others are drag-and drop games to identify food sources of macro- and micronutrients. Developed by Rose Martin at Iowa State University, these include informative feedback about the health consequences of specific nutrient toxicities or deficiencies. Each activity allows for multiple attempts for continued practice. Additional activities are available at the chapter level and allow students to modify meals and recipes to make healthier choices.

Nutrition Bytes Blog

The Nutrition Bytes Blog provides an ongoing dialogue of current topics and controversies in nutrition. These provide up-to-the-minute discussions on the latest hot topics in nutrition and encourage critical thinking around these. Nutrition Bytes is accessible on mobile devices and available from both the student and instructor companion sites, as well as within WileyPLUS Learning Space. The blog is written by Katie Ferraro of The University of San Diego and updated on a biweekly basis, ensuring that discussions focus on the most current and relevant issues in nutrition. Blogs are searchable for topics of interest and

students and instructors can join the discussion by posting their own comments. Users can subscribe to the newsfeed, which will automatically add it to their Favorites Center and be kept up to date.

Hear This Illustration

Audio tutorials accompany key figures for improved understanding of important topics and are available with downloadable transcripts.

Interactive Process Diagrams and Graphics

Select interactive figures within WileyPLUS Learning Space allow students to learn the concepts presented and then have an opportunity to build the processes themselves.

Applications

These exercises, which are included for each chapter, contain three sets of application questions. The "Assessing Your Diet" applications focus on the student's personal diet and nutrition concerns "Consumer Issues" applications address more general consumer nutrition issues such as reading food labels. The "Clinical Concerns" applications ask about more clinical nutrition and health issues as they relate to the chapter material. All require the student to think critically and apply key nutrition concepts, and all help reinforce the importance of nutrition in health promotion and disease prevention. Some of these can be done as collaborative learning exercises, which encourage students to work together and learn from one another to solve a problem.

Review Questions

A set of questions is available for each chapter to test students' understanding of the key points covered. Students can use them as a study tool to test their comprehension of the important information in the chapter.

Teaching Materials Available to Instructors

- Test Bank—Available online, the Test Bank includes multiple-choice questions as well
 as short case studies with questions. Many other question banks are available including
 pre-populated assignments and the ability to customize your own assignments.
- Respondus Test Bank—This computerized version of the Test Bank makes preparing clear, concise tests quick and easy.
- Nutrition Visual Library—This resource includes all of the illustrations from the textbook in labeled, unlabeled, and unlabeled with leader line formats. Search for images by chapter, or by using keywords. It is also available through WileyPLUS Learning Space.

iProfile Mobile and iProfile Assignments

The iProfile dietary analysis program now contains a database of over 50,000 foods and is available as a mobile-enabled website. Students can enter their food intakes and activities into their journal on the go via their smart phones and tablets. iProfile is also available, with additional functionality, fully integrated with WileyPLUS Learning Space. WileyPLUS Learning Space includes a few types of assessments around iProfile, including computer gradable **Dietary Analysis Exercises** in Chapters 4 through 9, written by Lori A. Smolin and Mary B. Grosvenor. These exercises ask students to analyze and modify a diet in relation to the specific nutrients discussed in the chapter. iProfile **Case Study** Assignments are available in every chapter. These focus on a specific nutritional concept or dietary pattern related to that chapter's content. Students are asked to enter the food choices of the case study subject and then analyze the impact of these choices. Each case study topic includes a question to generate discussion as well as gradable multiple-choice and true-false questions.

Companion Websites

- Student Companion Website [www.wiley.com/college/smolin] A dynamic website rich
 with many activities for review and exploration includes: Quizzes for each chapter, Flash
 Cards for learning concepts and terminology, Hear This Illustration podcasts, and the
 Nutrition Bytes Blog.
- Instructor Companion Website [www.wiley.com/college/smolin]—A dedicated companion website for instructors provides many resources for preparing and presenting lectures. Also available are all of the illustrations and tables in the text already placed within PowerPoint Slides, as well as a set of Lecture PowerPoints that combine important images with major concepts from each chapter. Questions for use with Clicker Systems are also provided.

To the Student

Nutrition is a subject that all of you have a personal interest in, whether you are concerned about your own nutritional health, a parent with diabetes, or a friend with an eating disorder. You may enroll in a nutrition course to learn what to eat and how to choose healthy foods and then be surprised when the course talks about protein synthesis, lipid transport, and anaerobic metabolism. A good course and textbook should do both.

As authors, our goal is to provide you with tools that can be used throughout your life. We could tell you what to eat for breakfast, but if you didn't understand why these foods were healthy choices you would not be able to make your own healthy choices from a different set of breakfast foods, or use the same principles to choose a healthy dinner. On the other hand, for example, if you understand how your saturated fat intake can affect your risk for heart disease or your sodium intake affects your blood pressure, you will have the tools you need to choose a healthy dietary pattern.

The critical-thinking approach we have used in this text will help you understand the science of nutrition and give you the decision-making skills you need to navigate the scores of choices you face when deciding what to eat and which of the latest nutrition headlines to believe. By becoming a knowledgeable consumer, you will be able to make informed choices about diet and lifestyle, whether you use this information to improve your own health or to pursue a career in nutrition.

Acknowledgments

We are grateful to the editorial and production staff at John Wiley & Sons for their help and support. We thank our Executive Editor Bonnie Roesch for originally signing this book, our Market Solutions Director Kevin Witt for his constant encouragement, support, and guidance in helping us navigate the nutrition market and overcome obstacles at all stages of production, our Executive Editor Ryan Flahive for his enthusiasm and forward-looking attention to online learning, our Senior Associate Development Editor Lauren Elfers for the endless hours she devoted to creating the text and media for the book and for always being there for crisis management, and our Executive Marketing Manager Clay Stone for his zeal in coordinating the advertising, marketing, and sales efforts for the book and its supplements. We are also grateful to Emma Townsend-Merino for helping bring the project to fruition, our Photo Editor Mary Ann Price for ensuring the outstanding quality of the photos in this text, our designer Wendy Lai for delivering an attractively designed text and cover, and our Production Editor Patricia McFadden and Aptara Senior Production Manager Sherrill Redd for their patience and efficiency in guiding this project through production. We would also like to thank our illustrator Elizabeth Morales, whose creativity, talent, and ability to translate our sketches into understandable visual illustrations continues to elevate the visual impact of the text.

We would like to add a special thank you to John Ambrose, who worked tirelessly to write, direct, and produce Video Bites, a unique set of short videos that help students relate to key topics covered in the text.

The authors wish to offer a special thanks to those who have worked on the preparation of the many resources found on the companion websites and within WileyPLUS. They are Melissa Altman-Traub, Community College of Philadelphia; Melanie Burns, Eastern Illinois University; Katie Ferraro, University of San Diego; Jared Garbutt, American River College; Jennifer Koslo, Mesa Community College; Fran Lukacik, Community College of Philadelphia; Rose Martin, Iowa State University; and Jennifer Zimmerman, Tallahassee Community College.

We are grateful to the following reviewers, survey respondents, and focus-group attendees who offered their comments and suggestions.

Reviewers, Focus-Group Participants, and Survey Respondents

Jeremy Akers, James Madison University
Katherine Alaimo, Michigan State University
Amy Allen-Chabot, Anne Arundel Community College
Sandra Baker, University of Delaware
William Banz, Southern Illinois University
Gayl Canfield, Palm Beach State College
Jennifer Case, Purdue University Online
Melissa Chabot, SUNY at Buffalo
Anne Cioffi, Hudson Valley Community College-Troy
Annette Crawford-Harris, Hudson Valley Community
College-Troy
Sylvia Crixell, Texas State University
James Collins, University of Florida
Laura Davidson, Community College of Philadelphia

Joanne DeMarchi, Saddleback College
Jan Dowell, Moraine Valley Community College
Kara Egan, Indiana University-Purdue University
Indianapolis
Jennifer Ekstrom, Michigan State University
Mary Flynn, Brown University
Tiffany Garrison, Gateway Technical College
Susan Giannakis, Pensacola State College
Jana Gonsalves, American River College
Sareen Gropper, Florida Atlantic University
David Hall, Kirkwood Community College
Amber Haroldson, Ball State University
DJ Hennager, Kirkwood Community College
Carol Impara, Mt. San Antonio College

Younghee Kim, Bowling Green State University
Agata Kowalewska, University of Florida
Paula Mendelsohn, Palm Beach State College
Judy Myhand, Louisiana State University
Vijaya Narayanan, Florida International University
Lynn Parker-Klees, Pennsylvania State University
Taylor Puryear, Barstow Community College
Eljeanor Quebedeaux, McNeese State University

Shahla Ray, University of Indiana
Burgin Ross, University of North Carolina–Greensboro
Timothy Sassanella, Macomb Community College
Elizabeth Sussman, California State University–Northridge
Terry Thompson, Wor-Wic Community College
Joan Vaccaro, Florida International University
Dianne Van Treeck, Palm Beach State College
Jen Yang, Indiana State University

Nutrition Advisory Board Members

Jeremy Akers, James Madison University
Jeanne Boone, Palm Beach State College
Nancy Berkoff, California State University-Chico
Linda Brown, University of North Florida
Melanie Burns, Eastern Illinois University
Jayne Byrne, College of St. Benedict
James F. Collins, University of Florida-Gainesville
Laura Christoph, Holyoke Community College
Sylvia Crixell, Texas State University

Barbara Goldman, Palm Beach State College
Timaree Hagenburger, Consumnes River College
Donna Handley, University of Rhode Island
Kirsten Hilpert, State University of New York-Oneonta
Karen Israel, Anne Arundel Community College
Owen Murphy, Central Oregon Community College
Judith Myhand, Louisiana State University
Cheryl Neudauer, Minneapolis Community and Technical College
Shahla Wunderlich, Montclair State University

Brief Contents

1	Nutrition: Food for Health 3							
2	Nutrition Guidelines: Applying the Science of Nutrition 33							
3	Digestion, Absorption, and Metabolism 73							
4	Carbohydrates: Sugars, Starches, and Fiber 109							
5	Lipids: Triglycerides, Phospholipids, and Cholesterol 151							
FOC	US ON Alcohol 190							
6	Proteins and Amino Acids 203							
7	Energy Balance and Weight Management 239							
FOC	US ON Eating Disorders 284							
8	The Water-Soluble Vitamins 303							
9	The Fat-Soluble Vitamins 345							
FOC	US ON Phytochemicals 376							
10	Water and the Electrolytes 385							
11	Major Minerals and Bone Health 413							
12	The Trace Minerals 443							
FOC	US ON Dietary Supplements 478							
13	Nutrition and Physical Activity 491							
14	Nutrition During Pregnancy and Lactation 535							
15	Nutrition from Infancy to Adolescence 577							
16	Nutrition and Aging: The Adult Years 607							
17	Food Safety 635							
FOC	US ON Biotechnology 670							
18	World Hunger and Malnutrition 685							
	Appendices A-1							
	Glossary G-1							
	References R-1							
	Index I-1							

Contents

1 Nutrition: Food for Health 3	a, Inc.
Nutrition, Food Choices, and the American Diet 4 Why We Eat What We Eat 4 Food in 21st-Century America 6 How Healthy Is the American Diet? 6	Age Fotostock America, Inc.
Food Provides Nutrients 8 The Six Classes of Nutrients 9 What Nutrients Do 11	Nutrition Guidelines: Applying the Science of Nutrition 33
Nutrition and Health 12 How Undernutrition Affects Health 12 How Overnutrition Affects Health 13 How Our Diets Interact with Our Genetic Makeup 13 How to Choose a Healthy Diet 14 DEBATE Is There a "Best" Diet	The Development of Nutrition Recommendations 34 Early U.S. Dietary Recommendations 34 A Shift in the Focus of Dietary Guidance 35 DEBATE How Involved Should the Government Be in Your Food Choices? 36
for You? 15 The Science Behind Nutrition 18 The Scientific Method 19 How Scientists Study Nutrition 20	Dietary Reference Intakes 37 Recommendations for Nutrient Intake 38 Recommendations for Energy Intake 39 Applications of the Dietary Reference Intakes 40
SCIENCE APPLIED How Epidemiology Led to Dietary Recommendations for Heart Disease 22 CRITICAL THINKING Early Science 23 Ethical Concerns in Scientific Study 24	The Dietary Guidelines for Americans, 2015–2020 40 What Are the Dietary Guidelines? 40 Follow a Healthy Eating Pattern 41 Shift to Healthier Choices 43
Evaluating Nutrition Information 25 Does It Make Sense? 26 What's the Source? 26	Support from All Segments of Society 44 MyPlate: Putting the Dietary Guidelines into Practice 45
Is It Based on Good Science? 27 OFF THE LABEL Beware of Misleading Claims 28 Has It Stood the Test of Time? 29	Understanding the MyPlate Messages 45 How to Use MyPlate 45 CRITICAL THINKING Fitting Foods, Meals, and Diets onto MyPlate 50
Outcome 30 Summary 30	Food and Supplement Labels 51 Food Labels 52

OFF THE LA	BEL	Using Food Labels	to
Choose Wisely	54		

Dietary Supplement Labels 55 Understanding Label Claims 56

What Must Be Labeled? 58

Other Nutrition Guidelines 59

The Healthy People Initiative 60
Choice (Exchange) Lists for Meal Planning 60
Recommendations from Special Interest
Groups 61

Assessing Nutritional Health 62

How to Assess an Individual's Nutritional Status 62 How the Nutritional Health of a Population Is Assessed 67

SCIENCE **APPLIED** NHANES: A Snapshot of America's Nutritional Health 68

Outcome 70 Summary 70



Digestion, Absorption, and Metabolism 73

Food Becomes Us 74

Atoms Form Molecules 74
Cells Form Tissues and Organs 74
Organs Cooperate as Organ Systems 74

The Digestive System 75

Organs of the Digestive System 76

Digestive Secretions 77

How Gastrointestinal Activity Is Regulated 78

Digestion and Absorption 78

The Mouth 79
The Pharynx 79
The Esophagus 80
The Stomach 80
The Small Intestine 83
The Large Intestine 86

The Gastrointestinal Tract and Health 87

The Intestinal Microbiota 87

Immune Function: How Our Gut Protects Us 88

DEBATE Should You Be Gluten Free? 90

Common Digestive Complaints 90

OFF THE LABEL Antacids: Learning the Drug Facts 93

SCIENCE APPLIED Discovering What Causes Ulcers 94

The Digestive System Throughout Life 96

Problems Can Affect Nutrition 98

Delivering Nutrients to Body Cells 99

Why the Cardiovascular System Is Important in Nutrition 99

The Roles of the Lymphatic System 101
How Nutrients Enter Body Cells 101

Metabolism of Nutrients: An Overview 102

Anabolism and Catabolism 102
Producing ATP 103
Synthesizing New Molecules 104

Elimination of Metabolic Wastes 105

The Respiratory System and Skin 106
The Kidneys 106
Outcome 106
Summary 106

4

Carbohydrates: Sugars, Starches, and Fiber 109

Carbohydrates in Our Food 110

How Refined and Unrefined Carbohydrates Differ 111

DEBATE Should You Avoid High-Fructose
Corn Syrup? 112

Why We Should Limit Added Sugars 112	
Types of Carbohydrates 114	
Simple Carbohydrates 114	
Complex Carbohydrates 116	
Carbohydrates in the Digestive Tract 118	
Carbohydrate Digestion and Absorption 119	Shaiith/iStock/Getty Images
Lactose Intolerance 120	K/Get
Fiber in the Digestive Tract 121	Stoc
Carbohydrates in the Body 122 Carbohydrate Functions 123	Shaiithy
Delivering Glucose to Body Cells 123	■ Lipids: Triglycerides,
How Glucose Provides Energy 125	Phospholipids, and
What Happens When Carbohydrate Is	Cholesterol 151
Limited? 126	Cholesteloi 131
Carbohydrates and Health 128	Fats in Our Food 152
Diabetes Mellitus 128	Sources of Fat in Our Diet 152
SCIENCE APPLIED How the	How Dietary Fat Affects Health 153
Discovery of Insulin Made Diabetes	•
Treatable 132	Types of Lipids 154
Hypoglycemia 132	Triglycerides and Fatty Acids 154
Dental Caries 133	Phospholipids 158
Carbohydrates and Weight Management 134	Sterols 159
Carbohydrates and Heart Disease 135	Lipids in the Digestive Tract 160
Fiber and Bowel Health 135	Lipid Transport in the Body 161
Fiber and Colon Cancer 136	How Lipids Are Transported from the Small Intestine 162
Meeting Recommendations	How Lipids Are Transported from the Liver 162
for Carbohydrate Intake 137	SCIENCE APPLIED How a Genetic Disease
Carbohydrate Recommendations 137	Led to Treatment for High Blood Cholesterol 164
Translating Recommendations into	How Cholesterol Is Eliminated 165
Healthy Diets 139	Lipid Functions in the Body 165
CRITICAL THINKING Becoming Less	Lipids Provide Structure and Lubrication 165
Refined 142	How Lipids Regulate Body Processes 166
OFF THE LABEL What Does the	How Triglycerides Provide Energy 167
Ingredient List Tell You about	How Fat Is Stored and Retrieved 167
Carbohydrates? 144	Lipids and Health 170
The Role of Alternative Sweeteners 144	Cardiovascular Disease 170
Outcome 147	DEBATE Coconut Oil: Does a Tablespoon a
Summary 148	Day Keep the Doctor Away? 176

Dietary Fat and Cancer 177 Dietary Fat and Obesity 178 Meeting Recommendations for Fat Intake 178 Fat and Cholesterol Recommendations 178 Translating Recommendations into Healthy Diets 181 CRITICAL THINKING Choosing Healthy Fats 183 OFF THE LABEL Making Sure Your Meat Is Lean 184 The Role of Reduced-Fat Foods and Fat Replacers 186 Dutcome 188 Summary 188 FOCUS ON Alcohol 190	How Amino Acids Are Used to Synthesize Proteins 211 SCIENCE APPLIED How Bacteria Created the Field of Biotechnology 212 Synthesis of Nonprotein Molecules 213 How Amino Acids Provide Energy 214 Functions of Body Proteins 215 How Proteins Provide Structure 215 How Proteins Facilitate and Regulate Body Processes 215 Protein, Amino Acids, and Health 218 Protein Deficiency 218 Protein Excess 220 DEBATE The Highs and Lows of High-Protein Diets 221
What's in Alcoholic Beverages? 191	OFF THE LABEL Is It Safe for You? 222
Alcohol Absorption and Excretion 192	Protein and Amino Acid Intolerances 223
Alcohol Metabolism 193 Alcohol Dehydrogenase 193 Microsomal Ethanol-Oxidizing System 194 Adverse Effects of Alcohol Consumption 195 What Are the Acute Effects of Alcohol Consumption? 195 What Are the Chronic Effects of Alcohol Use? 196 What Defines Alcoholism? 198 Benefits of Moderate Alcohol Consumption 199 Proteins and Amino Acids 203	Meeting Recommendations for Protein Intake How Protein Requirements Are Determined 225 Protein Recommendations 226 Translating Recommendations into Healthy Diets 228 Vegetarian Diets 232 What Are the Benefits of Vegetarian Diets? 232 Why Some Nutrients Are at Risk of Deficiency in Vegetarian Diets 233 CRITICAL THINKING Choosing a Healthy Vegetarian Diet 234 How to Plan A Healthy Vegetarian Diet 235 Outcome 236
Protein in Our Food 204 Sources of Protein in Our Diet 204	Summary 236
	Summary 236

How Protein Sources Impact the Overall Diet 204

Protein Molecules 205

Amino Acid Structure 205 Protein Structure 206

Protein in the Digestive Tract 208

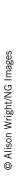
Protein Digestion 208

Amino Acid Absorption 208

Why Undigested Protein Can Cause Food Allergies 209

Amino Acid Functions in the Body 210

Proteins Are Continually Broken Down and Resynthesized 210



7 Energy Balance and WeightManagement 239

Body Weight and Health 240

Why Are We Getting Fatter? 241

How Excess Body Fat Affects Health 242

Health Implications of Being Underweight 244

Guidelines for a Healthy Body Weight 244

Body Mass Index 244

Body Composition 246

How Location of Body Fat Affects Health Risk 248

Exploring Energy Balance 250

Energy In: Calories Consumed in Food 250

That Bowl, Box, or Bottle? 252

Energy Out: Calories Used by the Body 253

Storing Energy and Using Energy Stores 256

Estimating Energy Requirements 258

How Energy Expenditure Is Measured 259

How to Calculate EER 259

What Determines Body Size and Shape? 262

Genes versus Environment 262

How Food Intake and Body Weight

Are Regulated 263

Why Some People Gain Weight Easily 265

SCIENCE APPLIED Leptin: Discovery of an Obesity Gene 266

Weight Management 268

Who Would Benefit from Weight Loss? 268

Weight-Loss Goals 269

Why Maintaining Weight Loss Is

Challenging 269

An Ideal Weight-Management Program 270

Managing America's Weight 272

Suggestions for Weight Gain 272

Approaches to Weight Loss 272

Genetics and Lifestyle 273

Methods to Reduce Energy Intake 273



Weight-Loss Drugs and Supplements 277

Bariatric Surgery 278

DEBATE Is Surgery a Good Solution to Obesity? 279

Outcome 281

Summary 281

FOCUS ON Eating Disorders 284

What Are Eating Disorders? 285

What Causes Eating Disorders? 285

The Role of Genetics 286

Psychological Characteristics 286

Sociocultural Factors 286

Anorexia Nervosa 288

Psychological Issues 289

Behaviors Associated with Anorexia

Nervosa 289

Physical Symptoms of Anorexia Nervosa 290

Treatment 290

Bulimia Nervosa 291

Psychological Issues 291

Behaviors Associated with Bulimia Nervosa 292

Physical Complications of Bulimia Nervosa 292

Treatment 293

Binge-Eating Disorder 293

Eating Disorders in Special Groups 294

Eating Disorders in Men 294

Eating Disorders During Pregnancy 296

Eating Disorders in Children 296

Eating Disorders in Athletes 297

Eating Disorders and Diabetes 298

Preventing and Getting Treatment for Eating Disorders 299

How to Recognize Those at Risk 299

How to Get Help for a Friend or Family Member 299

Reducing the Prevalence of Eating Disorders 301

8

The Water-Soluble Vitamins 303

What Are Vitamins? 304

Vitamins in Our Diet 304

DEBATE Super-Fortified Foods: Are They a Healthy Addition to Your Diet? 306

Absorption, Storage, and Excretion of Vitamins 307

What Vitamins Do 308

Meeting Vitamin Needs 309

Thiamin 311

Thiamin in the Diet 311

How Thiamin Functions in the Body 312

Thiamin Deficiency 312

Recommended Thiamin Intake 313

Thiamin Toxicity and Supplements 313

Riboflavin 314

Riboflavin in the Diet 314

How Riboflavin Functions in the Body 314

Riboflavin Deficiency 315

Recommended Riboflavin Intake 315

Riboflavin Toxicity and Supplements 315

Niacin 315

Niacin in the Diet 316

SCIENCE **APPLIED** Pellagra: Infectious

Disease or Dietary Deficiency? 317

How Niacin Functions in the Body 318

Niacin Deficiency 318

Recommended Niacin Intake 318

Niacin Toxicity and Supplements 319

Biotin 319

Biotin in the Diet 319

How Biotin Functions in the Body 319

Biotin Deficiency 319



Recommended Biotin Intake 320

Biotin Toxicity 320

Pantothenic Acid 320

Pantothenic Acid in the Diet 320

How Pantothenic Acid Functions in the Body 320

Pantothenic Acid Deficiency 320

Recommended Pantothenic Acid Intake 320

Pantothenic Acid Toxicity 321

Vitamin B₆ 321

Vitamin B_6 in the Diet 321

How Vitamin B₆ Functions in the Body 322

Vitamin B₆ Deficiency 322

How Vitamin B₆ Status Is Related to Cardiovascular

Disease 324

Recommended Vitamin B₆ Intake 324

Vitamin B₆ Toxicity and Supplements 324

Folate (Folic Acid) 325

Folate in the Diet and the Digestive Tract 326

How Folate Functions in the Body 327

Folate Deficiency 327

Recommended Folate Intake 329

Meeting Folate Needs 329

CRITICAL THINKING Meeting Folate

Recommendations 330

Folate Toxicity 331

Vitamin B_{12} 331

Vitamin B_{12} in the Diet 331

Vitamin B₁₂ in the Digestive Tract 332 How Vitamin B_{12} Functions in the Body 333 Vitamin B₁₂ Deficiency 333 Recommended Vitamin B₁₂ Intake 334 Vitamin B₁₂ Toxicity and Supplements 334 Vitamin C 335 Vitamin C in the Diet 335

How Vitamin C Functions in the Body 336

Vitamin C Deficiency 337

Recommended Vitamin C Intake 337

Vitamin C Toxicity and Supplements 338

Choline and Other Vitamin-Like Compounds 339

Outcome 341 Summary 342



The Fat-Soluble Vitamins 345

Fat-Soluble Vitamins in Our Diet 346

Vitamin A Sources and Functions 346

Vitamin A in the Diet 347

Vitamin A in the Digestive Tract 348

How Vitamin A Functions in the Body 348

Meeting Vitamin A Needs 351

Vitamin A Deficiency 351

DEBATE Combating Vitamin A Deficiency with Golden Rice 352

CRITICAL THINKING How Much Vitamin A Is in Your Fast-Food Meal? 353

Recommended Vitamin A Intake 355

Vitamin A Toxicity and Supplements 356

Vitamin D 357

Vitamin D in the Diet 357

How Vitamin D Functions in the Body 357

Vitamin D Deficiency 360

Recommended Vitamin D Intake 361

Meeting Vitamin D Needs 362

Vitamin D Toxicity 362

Vitamin E 363

Vitamin E in the Diet 363



How Vitamin E Functions in the Body 364 Vitamin E Deficiency 365 Recommended Vitamin E Intake 366 Vitamin E Toxicity and Supplements 366

Vitamin K 366

Vitamin K in the Diet 366

How Vitamin K Functions in the Body 367

Vitamin K Deficiency 367

Recommended Vitamin K Intake 368

Vitamin K Toxicity and Supplements 368

SCIENCE APPLIED Saving Cows, Killing Rats, and Surviving Heart Attacks 369

Vitamin/Mineral Supplements 370

Who Needs Vitamin/Mineral Supplements? 371

Choose Supplements with Care 371

● OFF THE LABEL Read the Label Before You Supplement 372

Outcome 373 Summary 374

FOCUS ON Phytochemicals 376

Phytochemicals in Our Food 377

Carotenoids 378

Flavonoids 379

Indoles, Isothiocyanates, and Alliums 379

Phytoestrogens 380

How to Choose a Phytochemical-Rich Diet 381

Eat More Fruits and Vegetables 381

Make Half Your Grains Whole 382

Choose Plant Proteins 382

Added versus Naturally Occurring Phytochemicals 383

10 Water and the Electrolytes 385

Water: The Internal Sea 386

How Water Functions in the Body 386 How Water Is Distributed Throughout the Body 387

Water Balance 389

Water Intake 390 Water Losses 391

Water Deficiency: Dehydration 392
Water Intoxication: Overhydration 393
Recommended Water Intake 394

DEBATE Is Bottled Water Better? 395

Electrolytes: Salts of the Internal Sea 396

Sodium, Potassium, and Chloride in Our Food 396

How Sodium, Potassium, and Chloride Function in the Body 397

How Electrolyte Balance Is Regulated 398

Electrolyte Deficiency 399

Electrolyte Toxicity 400

Hypertension 401

What Causes Hypertension? 402

Factors That Affect the Risk of Hypertension 402
How Diet Affects Blood Pressure 402

Healthy Electrolyte Intakes 403

SCIENCE **APPLIED** A DASH to Heart Health 404

Recommended Sodium, Chloride, and Potassium Intakes 404

Choosing a Dietary Pattern to Lower Blood Pressure 406

- CRITICAL THINKING DASHing a
 Diet 408
- OFF THE LABEL Look for Less Sodium and More Potassium 409

Outcome 410

Summary 411

11 Major Minerals and Bone Health 413

What Are Minerals? 414

Minerals in Our Diet 414

Understanding Mineral Needs 416

Minerals, Osteoporosis, and Bone Health 418

Bone Structure, Formation, and Breakdown 418

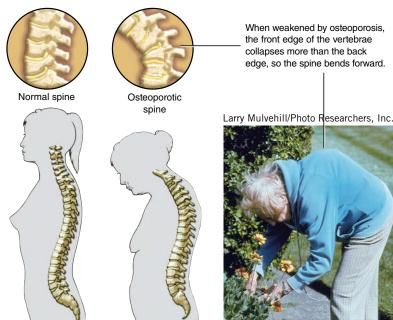
Osteoporosis 420

SCIENCE APPLIED Bone: Lost in Space 423

How to Prevent and Treat Osteoporosis 424

CRITICAL THINKING Osteoporosis
Risk 425

DEBATE Are Supplements a Safe Way to Meet Your Calcium Needs? 426



Calcium (Ca) 427

Calcium in the Diet 427

Calcium in the Digestive Tract 428

How Calcium Functions in the Body 429

Calcium Deficiency 430

Recommended Calcium Intake 430

Meeting Calcium Needs 431

Is in Your Yogurt? 432

Excessive Calcium 433

Phosphorus (P) 434

Phosphorus in the Diet 434

Phosphorus in the Digestive Tract 435

How Phosphorus Functions in the Body 435

Phosphorus Deficiency 435

Recommended Phosphorus Intake 436

Excessive Phosphorus 436

Magnesium (Mg) 436

Magnesium in the Diet 436

Magnesium in the Digestive Tract 436

How Magnesium Functions in the Body 437

Magnesium Deficiency 437

Recommended Magnesium Intake 438

Magnesium Toxicity and Supplements 438

Sulfur (S) 438

Outcome 439

Summary 440

The Trace Minerals 443

Trace Minerals in Our Diet 444

Iron (Fe) Sources and Functions 444

Iron in the Diet 444

Iron in the Digestive Tract 445

How Iron Homeostasis Is Regulated 446

How Iron Functions in the Body 448

Meeting Iron Needs 448

Iron Deficiency 448

Recommended Iron Intake 450

Iron Toxicity 450

CRITICAL THINKING Increasing Iron
Intake and Uptake 452

How to Get Enough Iron 453

Zinc (Zn) 454

Zinc in the Diet 454

Zinc in the Digestive Tract 454

How Zinc Functions in the Body 455

Zinc Deficiency 457



Recommended Zinc Intake 457

Zinc Toxicity 457

Zinc Supplements 457

Copper (Cu) 458

Copper in the Diet 458

Copper in the Digestive Tract 459

How Copper Functions in the Body 459

Copper Deficiency 460

Recommended Copper Intake 460

Copper Toxicity 460

Manganese (Mn) 460

How Manganese Functions in the Body 460

Manganese Deficiency and Toxicity 460

Recommended Manganese Intake 461

Selenium (Se) 461

Selenium in the Diet 461

How Selenium Functions in the Body 462

Selenium Deficiency 462

Recommended Selenium Intake 463

Selenium Toxicity and Supplements 463

DEBATE Antioxidant Supplements: Helpful or Harmful? 464

lodine (I) 464

Iodine in the Diet 465

How Iodine Functions in the Body 465

Iodine Deficiency 466

OFF THE LABEL Should You Choose Salt Labeled "Iodized"? 468

Recommended Iodine Intake 468

Iodine Toxicity 468

Chromium (Cr) 469

St. John's Wort 487

Chromium in the Diet 469	Garlic 487		
How Chromium Functions in the Body 469	Echinacea 489		
Chromium Deficiency 469	Saw Palmetto 489		
Recommended Chromium Intake 470	Kava 489		
Chromium Supplements and Toxicity 470			
Fluoride (F) 470	1 O Nutrition and Physical		
Fluoride in the Diet 470	Activity 491		
SCIENCE APPLIED How "Colorado Brown	710111119		
Stain" Led to "Look, Mom! No Cavities!" 471	Nutrition, Physical Activity, and Health 492		
How Fluoride Functions in the Body 472	How Physical Activity Improves Fitness 492		
Fluoride Deficiency 472	How Physical Activity Benefits Health 495		
Recommended Fluoride Intake 472	Physical Activity Recommendations 497		
Fluoride Toxicity 472	What to Look for in a Fitness Program 497		
Molybdenum (Mo) 473	Physical Activity Recommendations for		
Other Trace Elements 475	Children 500		
Outcome 475	How to Create an Active Lifestyle 500		
Summary 476	Exercise and Energy Metabolism 502		
FOCUS ON Dietary Supplements 478	How Exercise Duration Affects Metabolism 502		
,	How Exercise Intensity Affects Metabolism 506		
What Is a Dietary Supplement? 479	Why Training Increases Aerobic Capacity 507		
Dietary Supplement Labels 479	Energy and Nutrient Needs for Physical		
Regulation of Dietary Supplements 479	Activity 508		
Nutrient Supplements 481	Energy Needs 509		
/itamins and Minerals 481	Carbohydrate, Fat, and Protein Needs 511		
Supplemental Carbohydrate 481	Vitamin and Mineral Needs 512		
Protein and Amino Acid Supplements 482	CRITICAL THINKING Getting Enough		
Supplements of Omega-3 Fatty Acids 482	Protein 513		
Substances Made in the Body 482	Fluid Needs for Physical Activity 515		
Enzyme Supplements 483	How Dehydration Affects Health and Performance 515		
Hormone Supplements 483	Why Heat-Related Illness Is a Concern for Athletes 516		
Coenzyme Supplements 484	Causes and Consequences of Hyponatremia 517		
Supplements Containing Structural	Recommended Fluid Intake for Exercise 517		
and Regulatory Molecules 484	DEBATE Energy Drinks for Athletic		
Phytochemical Supplements 485	Performance? 519		
Carotenoids 485	Food and Drink to Maximize Performance 520		
Flavonoids 485	Maximizing Glycogen Stores 520		
Herbal Supplements 486	What to Eat Before Exercise 520		
Ginkgo Biloba 486	What to Eat During Exercise 521		

What to Eat After Exercise 521

Ginseng 487



OFF THE LABEL What Are You Getting from That Sports Bar? 522

Ergogenic Aids: Do Supplements Enhance Athletic Performance? 523

Vitamin and Mineral Supplements 523 Supplements to Build Muscle 525

Supplements to Enhance Performance in Short, Intense Activities 527

SCIENCE APPLIED EPO: Lifesaver and Scandal 528

Supplements to Enhance Endurance 529

How Diet and Supplements Affect Performance 531

Outcome 531

Summary 531

14 Nutrition During Pregnancy and Lactation 535

The Physiology of Pregnancy 536

Prenatal Growth and Development 536
What Changes Occur in the Mother? 538
Discomforts of Pregnancy 540
Complications of Pregnancy 541

The Nutritional Needs of Pregnancy 543

Energy Needs During Pregnancy 543

Protein, Carbohydrate, and Fat
Recommendations 544

Water and Electrolyte Needs 545

Micronutrient Needs During Pregnancy 545

SCIENCE **APPLIED** Folate: Reducing Birth Defects through Fortification 547

Meeting Nutrient Needs with Food and Supplements 548

CRITICAL THINKING Nutrient Needs for a Successful Pregnancy 550

Factors That Increase the Risks of Pregnancy 552

Maternal Nutritional Status 553
Maternal Health Status 554
Socioeconomic Factors 555
Exposure to Toxic Substances 555

Lactation 559

Milk Production and Letdown 559

How Lactation Affects Maternal Nutrient Needs 560

The Nutritional Needs of Infancy 562

Energy Needs During Infancy 563
Fat Recommendations 564
Carbohydrate Intake 564
Protein Requirements 564
Water Needs 564

DEBATE DHA-Fortified Infant Formulas 565

Micronutrient Needs of Infants 566

Infant Growth and Nutritional Status 566

Feeding the Newborn 568

Meeting Nutrient Needs with Breast-Feeding 568
Meeting Nutrient Needs with Bottle-Feeding 571
Outcome 573
Summary 574



15 Nutrition from Infancy to Adolescence 577

Starting Right for a Healthy Life 578 What Are American Children Eating? 578

How Poor Food Choices Are Impacting Children's Health 579

Healthy Eating Is Learned for Life 580

Nourishing Infants, Toddlers, and Children 580

Monitoring Growth 581

Nutrient Needs of Infants and Children 582

Meeting Infants' and Children's Nutrient Needs 583

SCIENCE APPLIED Vitamin D: From Cod
Liver Oil to Fortified Milk 584

Nutrition and Health Concerns in Infants and Children 590

Food Allergies and Intolerances 590

Dental Caries 591

Diet and Attention Deficit/Hyperactivity Disorder 591

Lead Toxicity 592

Childhood Obesity 592

CRITICAL THINKING Undernutrition May
Accompany Overnutrition 593

Adolescents 596

The Changing Body: Sexual Maturation 597

Nutrient Needs of Adolescents 597

DEBATE Will Banning Soda from Schools Reduce Obesity? 599

Meeting Adolescents' Nutrient Needs 600

Special Concerns of Teenagers 601

How Vegetarian Diets Affect Nutritional Health 601 Eating for Appearance and Performance 602

Oral Contraceptive Use 603

Teenage Pregnancy 603

Tobacco Use 604

Alcohol Use 604

Outcome 604

Summary 605

16 Nutrition and Aging: The Adult Years 607

What Is Aging? 608

SCIENCE APPLIED Eat Less—Live Longer? 608

How Long Can Americans Expect to Live? 609

How Long Can Americans Expect to Be Healthy? 610

What Causes Aging? 611

Programmed Cell Death 611

Wear and Tear 611

How Genetics, Environment, and Lifestyle

Interact 611

Aging and the Risk of Malnutrition 612

How Physiological Changes Affect the Risk of Malnutrition 613

Why Medical Conditions Contribute to

Malnutrition 617

How Economic, Social, and Psychological Factors

Affect Nutritional Status 620



Nutritional Needs and Concerns of Older Adults 621

Energy and Macronutrient Needs 621

Micronutrient Needs 622

Keeping Older Adults Healthy 624

Maintaining a Healthy Weight 625

How to Plan a Healthy Diet for Older Adults 625

DEBATE Are Herbal Supplements Helpful or Harmful? 627

Physical Activity for Older Adults 628

How to Prevent Food Insecurity 629

CRITICAL THINKING Averting

Malnutrition 631

Nutrition Programs for the Elderly 631

Outcome 632

Summary 633

17 Food Safety 635

How Can Food Make Us Sick? 636

What Is Food-Borne Illness? 636

How Does Food Get Contaminated? 636

When Do Contaminants Make Us Sick? 636

Keeping Food Safe 638

What Is the Government's Role? 638
What Is the Role of Food Manufacturers and Retailers? 640
What Is the Consumer's Role? 642

What is the domainer's Role.

Pathogens in Food 642

Bacteria 644
Viruses 646
Molds 648
Parasites 649
Prions 649

How to Reduce the Risk of Microbial

Food-Borne Illness 650

Store Food Properly 651
Handle Food Safely 651
Cook Food Thoroughly 652
Food Safety Away from Home 653

Agricultural and Industrial Chemicals

in Food 653

CRITICAL THINKING Safe Picnic Choices 654
Risks and Benefits of Pesticides 654

Antibiotics and Hormones in Food 657

Contamination from Industrial Wastes 658

How to Choose Wisely to Minimize Agricultural and Industrial Contaminants 659

Technology for Keeping Food Safe 660

How Temperature Keeps Food Safe 661

SCIENCE **APPLIED** Pasteurization: From Spoiled Wine to Safe Milk 662

How Irradiation Preserves and Protects Food 663

How Packaging Protects Food 664

Food Additives 665

OFF THE LABEL Are All Food Additives

Safe for You? 667

Outcome 668
Summary 669

FOCUS ON Biotechnology 670

How Does Biotechnology Work? 671

Genetics: From Genes to Traits 671

Methods of Biotechnology 673

Is Genetic Modification Really New? 675

Applications of Modern Biotechnology 676

How Biotechnology Can Increase Crop Yields 677
How Biotechnology Can Improve Nutritional

Quality 679

Quality 678

How Biotechnology Impacts Food Quality and

Processing 678

How Biotechnology Is Used in Animal Food

Production 678

How Biotechnology Is Used to Combat Disease 679

Safety and Regulation of Genetically Modified Foods 679

Consumer Safety 680
Environmental Concerns 681

Regulation of Genetically Engineered Food Products 682

18

World Hunger and Malnutrition 685

The Two Faces of Malnutrition 686

The Impact of Undernutrition 686

Overnutrition: A World Health Problem 688

Why Undernutrition and Overnutrition

Exist Side by Side 688

Causes of Hunger and Undernutrition 689

Food Shortages 689

DEBATE Are Vegetarian Diets Better for People and for the Environment? 692

Poor-Quality Diets 693

SCIENCE APPLIED Vitamin A: The Anti-Infective Vitamin 696



Eliminating World Hunger 697

Providing Short-Term Food Aid 697
Eliminating Poverty 697
Providing Enough Food 698
Ensuring a Nutritious Food Supply 700

CRITICAL THINKING Can You Have an Impact? 701

Providing Education 702

Hunger at Home 703

Causes of Food Insecurity 703
Federal Programs to Prevent Malnutrition 707
Outcome 708
Summary 708

- A. Additional DRI Tables A-1
- B. Other Government Recommendations A-2
- C. U.S. Nutrition Recommendations and Guidelines A-5
- D. Energy Expenditure for Various Activities A-7

Glossary G-1

References R-1

Index I-1

NUTRITION SCIENCE AND APPLICATIONS







CHAPTER OUTLINE

1.1 Nutrition, Food Choices, and the American Diet

Why We Eat What We Eat Food in 21st-Century America How Healthy Is the American Diet?

1.2 Food Provides Nutrients

The Six Classes of Nutrients What Nutrients Do

1.3 Nutrition and Health

How Undernutrition Affects Health How Overnutrition Affects Health How Our Diets Interact with Our Genetic Makeup How to Choose a Healthy Diet

1.4 The Science Behind Nutrition

The Scientific Method How Scientists Study Nutrition Ethical Concerns in Scientific Study

1.5 Evaluating Nutrition Information

Does It Make Sense? What's the Source? Is It Based on Good Science? Has It Stood the Test of Time?













Nutrition: Food for Health

1

Mauritius Images/Age Fotostock America, Inc.

CASE STUDY

Kaitlyn peered into the minifridge in her dorm room looking for something to eat. The only thing she had was some leftover pizza and a couple of cookies. Kaitlyn had been in classes and then at work until late in the evening, so when she finally sat down to study, she realized that she had completely forgotten to eat dinner. She needed to eat something to keep her going until she finished that chapter in her nutrition book, but her dorm offered few food choices late at night. After finishing the pizza, Kaitlyn headed down the hall to get a bag of potato chips and an energy drink from the vending machine. She knew that they weren't a good choice, but they were her only option.

As a college freshman away from home for the first time, Kaitlyn has gained a few pounds and is beginning to be concerned about her weight. Her father recently suffered heart problems, and her mother takes medication for high blood pressure. Kaitlyn knows that because of this family history, her diet is particularly important for her future health. Though the dorm cafeteria offers a variety of choices, Kaitlyn never learned how to choose a healthy diet. She wants to keep healthy foods in her refrigerator, but never takes time to go to the store.

Several of Kaitlyn's friends have started taking supplements like Mega B to give them more energy and ginkgo biloba to improve their memories. She is tempted to start taking them but she's not sure the claims about them are true. To optimize her health, Kaitlyn needs to learn the basics of nutrition science and perfect the art of making nutritionally sound decisions and healthy food choices—a goal that is a little overwhelming at first.



© Alejandro Rivera/iStockphoto

nutrition A science that studies the interactions

between living organisms

nutrients Substances in

and food.

1.1 Nutrition, Food Choices, and the American Diet

LEARNING OBJECTIVES

- Identify factors that affect our food choices.
- Describe two ways in which our food and eating patterns have changed during the past 50 years.
- Name two foods or nutrients that Americans over- or underconsume.

Nutrition is a science that studies all the interactions that occur between living organisms and food. Food provides **nutrients** and energy, which are needed to keep us alive and healthy, to support growth, and to allow reproduction. Which foods we choose determine the nutrients we get, which in turn affects how healthy we are. Many factors affect our food choices, and despite an abundant food supply Americans today don't always choose the right combination of foods to optimize nutritional health.

foods that provide energy and structure and help regulate body processes.

Why We Eat What We Eat

Our food choices are affected by more than our nutrient needs. We choose what we eat based on what is available to us, what we have learned to eat from our family and cultural traditions, what foods appeal to us for emotional reasons, and what our personal preferences are, whether based on what we enjoy or what we think we should eat.

food environment The physical, economic, and social factors that affect eating habits and patterns.

Availability The food available to an individual or a population is affected by the **food environment**, which includes factors such as access to grocery stores and restaurants, the products available in these stores and restaurants, food pricing, and food advertising. Economic status and health also affect what foods are available.

In developing parts of the world, dietary choices are often limited to foods produced locally. Nutrients that are lacking in local foods will be lacking in the population's diet. This is less of a factor in more-developed countries because the ability to store, transport, and process food allows year-round access to seasonal foods and foods grown and produced at distant locations (Figure 1.1).

FIGURE 1.1 Food from around the word In the United States, seasonal fruits and vegetables are available all year long because they can

be stored and shipped from

around the globe.



Getty Images

Even if foods are available in the store, it doesn't mean that they are available to all individuals. Socioeconomic factors such as income level, living conditions, and education affect the types and amounts of foods to which people have access. Individuals with limited incomes can choose only the types and amounts of foods that they can afford. Individuals who don't own cars can purchase only what they can carry home. Those without refrigerators or stoves are limited in what foods can be prepared at home. And those who can't or don't have time to cook are limited to raw foods, prepared foods, and restaurant meals.

Health status also affects the availability of food. People who cannot carry heavy packages are limited in what they can purchase. People with food allergies, digestive problems, and dental disease are limited in the foods that are safe and comfortable for them to eat. People consuming special diets to manage disease conditions are limited to foods that meet their dietary prescriptions.



FIGURE 1.2 Culture dictates food acceptability If you grew up in Asia or Africa, you might consider grasshoppers, termites, or the silkworms in this Vietnamese market to be an acceptable food choice. Most Americans would not be willing to include insects as part of a meal.

Social and Cultural Considerations Food preferences and eating habits are learned as part of each individual's family, cultural, national, and social background (Figure 1.2). They are among the oldest and most entrenched features of every culture. In Japan rice is the focus of the meal, whereas in Italy, pasta is included with every meal. Curries characterize Indian cuisine, and we expect refried beans and tortillas when we go out for Mexican food.

Social, religious, and cultural traditions also affect what foods we choose. Each of us associates holidays such as Christmas, Easter, Passover, New Year's Day, and Kwanzaa with specific foods that are traditional in our family, religion, and culture. Seventh-Day Adventists espouse vegetarianism; Jews and Muslims do not eat pork; Sikhs and Hindus do not eat beef.

In addition to being part of our cultural heritage, food is the centerpiece of our everyday social interactions. We get together with friends for a meal or for a cup of coffee and dessert. The dinner table is often the focal point for communication within the family—a place where the experiences of the day are shared. Social events dictate our food choices in a number of ways. When invited to a friend's house for dinner, we may eat foods we don't like out of politeness to our hosts. We also sometimes alter our food choices because of peer pressure (Figure 1.3).

Psychological and Emotional Factors Food represents comfort, love, and security. Comfort foods such as hot tea and chicken soup help us to feel better when we are sick, sad, tired, or lonely. We use food as a reward when we are good—A's on a report card are cele-

brated with an ice cream cone. We sometimes take away food as punishment—a child who misbehaves is sent to bed without dessert. We celebrate milestones and reward life's accomplishments with food. Food may also be an expression and a moderator of mood and emotional states. When we are upset, some of us turn to chocolate or overeat in general, while others eat less or stop eating altogether.

Personal Preference We eat what we like. Tradition, religion, and social values may dictate what foods we consider appropriate, but personal preferences for taste, smell, appearance, and texture affect which foods we actually consume. How would you feel about giving up your favorite foods? Probably not too good, and you are not alone. Even though most Americans understand that nutrition is important to their health, many do not choose a healthy diet because they don't want to give up their favorite foods and they don't want to eat foods they don't like.1 Personal convictions also affect food choices; a vegetarian would not choose a



FIGURE 1.3 Peer pressure affects food intake For an adolescent, having pizza after school may be an important part of being accepted by his or her peers.

lend Images/Moxie Productions/Getty Images

meal that contains meat, and a person concerned about the environment may not buy foods packaged in nonrecyclable containers.

Individuals' perceptions about food and health also affect their food and nutrition choices. Some people may choose low-carbohydrate foods because they think these choices will help them lose weight. Others may limit red meat intake to reduce their risk of heart disease, or may purchase organically produced foods if they believe that reducing pesticide exposure will prevent illness.

Food in 21st-Century America

For much of human history, people needed to spend most of their day obtaining food and preparing meals in order to get enough to eat. Even a generation ago, the time spent for meal preparation was measured in hours—hours spent peeling, chopping, baking, roasting, stewing, and then cleaning. Today, our homes are stocked with an endless assortment of foods available at a moment's notice. Many of these choices are foods that have been part of the human diet for centuries—fresh fruits and vegetables, milk, breads, and cereals. But others are newer additions created through **food processing**: frozen vegetables complete with sauce, dried soups and noodle bowls, pre-cooked packaged meats, frozen prepared meals, and an endless array of sweet and savory snack foods.

food processing The practices used by the food industry to transform raw plant and animal materials, such as grains, produce, meat, and milk, into products for consumers. Nearly all our food has been processed in some way.

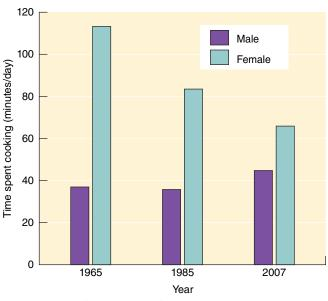


FIGURE 1.4 Time spent cooking
Since the 1960s the amount of time women spend cooking has decreased significantly. Due to other social changes, the amount of time men spend cooking has increased slightly.²

In addition to our food choices, our eating patterns have changed. Fifty years ago people ate most of their meals at home, with their families, at a leisurely pace. Today, more single-parent households and families with both parents working mean no one is home in the afternoon to prepare an evening meal. Dinner is a rush because busy after-school schedules impinge on family mealtimes. Fewer people today even know how to prepare a full meal, so shoppers of all ages are choosing to buy more convenient, processed foods that can be boiled or heated in the microwave rather than raw ingredients that need to be chopped, seasoned, and cooked (Figure 1.4).2 These convenience foods have expanded our choices for meals at home and Americans are replacing more and more home-cooked meals with takeout food and meals eaten away from home. These meals tend to be higher in calories than foods prepared at home; almost a third of our calories currently come from meals eaten away from home.3

These changes in our food environment have made it easier and faster to obtain a meal or snack on the run, but the foods we choose are lower in whole grains, milk, fruits, and vegetables and higher in unhealthy saturated fat than the choices we make at home (Figure 1.5). Over the past century, the major nutrition concerns in the United States

have shifted from providing enough nutrients to meet people's needs to limiting overconsumption and reducing the incidence of chronic diseases related to excesses of energy and certain nutrients.

How Healthy Is the American Diet?

The American diet isn't as healthy as it could be. As it has become easier to obtain and prepare food, the amount of food we eat has increased. American adults eat more calories than they did 50 years ago primarily due to larger portion sizes, especially from fast foods, and an increase in the frequency of snacking and calories consumed from those snacks. ^{5,6} As a result, over two-thirds of American adults weigh more than they should. ⁷

In addition to eating more calories than we need, we are not eating enough of the foods that make up a healthy diet. Recommendations suggest a diet based on whole grains, vegetables, and

Breakfast at home

A cup of coffee with whole milk and sugar and a cup of whole grain cereal with low-fat milk and a half a banana would cost about \$1.00 and provide about 350 kcalories.



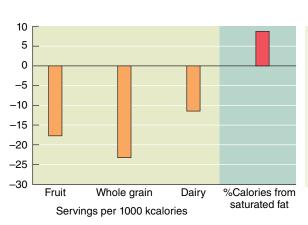
Breakfast out

A 16-ounce caramel mocha and a blueberry muffin at Dunkin' Donuts or the corner coffee bar would cost about \$4 and provide about 770 kcalories.





iProfile to plan a 500-kcal lunch that you can prepare at home. How does the amount of food compare with 500 kcalories of food from a typical fast-food restaurant?



Dietary impact of eating breakfast away from

On average, breakfast away from home decreases the number of servings of whole grains, fruit, and dairy consumed per 1000 kcalories and increases the percentage of calories from saturated fat.4

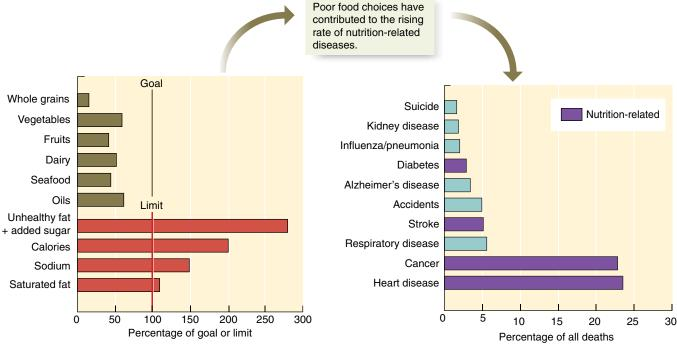
FIGURE 1.5 The costs of convenience

If you stop for a muffin and coffee on your way to work or school, you can save a couple of minutes, but you may pay a higher price than you think in terms of both dollars and nutrient intake. The impact of stopping for coffee and a muffin once in a while when you are running late is minimal, but making this an everyday habit can break your dollar and calorie budget and affect the quality of your overall diet.

fruits, with smaller amounts of low-fat dairy products and lean meats and limited amounts of sweets and certain types of fats, such as saturated fat.⁵ As a population, we don't eat enough whole grains, vegetables, fruits, seafood, or dairy products. We frequently choose French fries for a vegetable and consume few nutrient-rich dark green and deep yellow vegetables. Our diets are high in snack foods and desserts that supply us with more salt (sodium) and sugar than is recommended (Figure 1.6A).⁵ Instead of milk, we are choosing sweetened beverages, especially carbonated soft drinks and fruit drinks.8 This dietary pattern, along with a lack of physical activity, increases the risk of developing chronic diseases such as diabetes, obesity, heart disease, and cancer, which are the most common, costly, and preventable of all health problems in the United States (Figure 1.6B).9-11 Recommendations for reducing disease risk focus on changes in the foods we choose and the amount of exercise we get.^{5,12}

A healthy diet does not need to exclude processed convenience foods, but it must involve wise choices. To choose a healthy diet that provides the right amounts of energy and each nutrient, we need to understand how our bodies obtain nutrients from food, which nutrients are essential, how much we need, and which foods provide healthy sources of nutrients. We also need to recognize which nutrition information to believe.

FIGURE 1.6 Our current diet increases our health risks



A. The current U.S. dietary pattern is not as healthy as it could be. The graph shows the usual U.S. intake of selected foods and nutrients as a percentage of the recommended goal or limit.

B. The graph shows the leading causes of death in the United States; those shown in purple are nutrition related.⁹

essential nutrient A nutrient that must be provided in the diet because the body either cannot make it or cannot make it in sufficient quantities to

fortified food Food to which one or more nutrients have been added.

satisfy its needs.

enriched grains Grain products to which specific amounts of thiamin, riboflavin, niacin, and iron have been added. Since 1998 folic acid has also been added to enriched grains.

dietary supplement A
product intended for
ingestion in the diet that
contains one or more of
the following: vitamins,
minerals, plant-derived
substances, amino acids,
and concentrates or extracts.

1.2 Food Provides Nutrients

LEARNING OBJECTIVES

- Define the term essential nutrient and list the six classes of nutrients.
- Describe the three general functions of nutrients.
- Discuss how nutrition can affect your health in the short term and in the long term.

To date, approximately 45 nutrients have been determined to be essential to human life. **Essential nutrients** must be supplied in the diet to support life; they either cannot be made by the body or cannot be made in large enough quantities to meet needs. For example, our bodies cannot synthesize vitamin C, but we need it to stay healthy. If we do not consume vitamin C in the foods we eat, we will begin to show signs of a vitamin C deficiency. If vitamin C is not added back into the diet, the vitamin C deficiency will eventually be fatal.

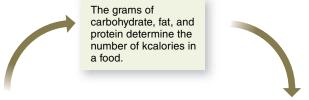
Our intake of essential nutrients is determined by our food choices. Some foods are naturally high in nutrients, and some contain nutrients added during processing. Foods to which nutrients have been added are called **fortified foods**. Some fortified foods, such as milk with added vitamin A and **enriched grains**, have been a part of our food supply for decades. The government mandated the fortification of these foods to eliminate nutrient deficiencies in the population, and the amounts and types of nutrients added are specified. Other foods, such as orange juice with added calcium and flavored water with added vitamins and minerals, are not part of mandated fortification programs. These foods are fortified with nutrients to increase sales by meeting consumer demand for nutrient-rich foods. The amounts and types of nutrients added to these foods are at the discretion of the manufacturer. **Dietary supplements** are another source of nutrients in the American food supply. National surveys indicate that 68% of adults in the United States take dietary supplements, and vitamin and mineral supplements are the most popular category.¹³

In addition to nutrients, food contains substances that are needed by the body but are not essential in the diet. Lecithin, for example, is a substance found in egg yolks that is needed for nerve function. It is not considered an essential nutrient because it can be manufactured in the body in adequate amounts. The diet also contains substances that are not made by the body and are not necessary for life, but that have health-promoting properties. Those that come from plants are called **phytochemicals**; those that come from animal foods are called *zoochemicals*. For example, a phytochemical found in broccoli called sulforaphane is not essential in the diet but has effects in the body that may help reduce the risk of cancer.

The Six Classes of Nutrients

Chemically, there are six classes of nutrients: carbohydrates, lipids, proteins, water, vitamins, and minerals. These classes can be grouped in a variety of ways—by whether they provide energy to the body, by how much is needed in the diet, and by their chemical structure. Carbohydrates, lipids, and proteins provide energy and thus are referred to as energy-vielding nutrients. Alcohol also provides energy but is not considered a nutrient because it is not needed to support life (see Focus on Alcohol). Along with water, the energy-yielding nutrients constitute the major portion of most foods and are required in relatively large amounts by the body. Therefore, they are referred to as macronutrients (macro- means large). Their requirements are measured in kilograms (kg) or grams (g). Vitamins and minerals are classified as micronutrients because they are needed in small amounts in the diet (micro- means small). The amounts required are expressed in milligrams (1 mg = 1/1000 g) or micrograms (1 μ g = 1/1,000,000 g) (see online Appendix I). Structurally, carbohydrates, proteins, lipids, and vitamins are organic molecules, so they are referred to as organic nutrients. Minerals and water are **inorganic molecules**, so they are referred to as *inorganic nutrients*.

The Energy-Yielding Nutrients The energy provided by carbohydrates, lipids (fats), and proteins is measured in kilocalories (abbreviated kcal or kcalories) or in kilojoules (abbreviated kJ or kjoules). The more common term, calorie (lowercase c), is technically 1/1000 of a kilocalorie, but when spelled with a capital C, Calorie means a kilocalorie (Figure 1.7). In the popular press, calorie (small *c*) is often used to express the kilocalorie content of a food or diet.



Energy Provided by Macronutrients and Alcohol

	Kcalories/gram	Kjoules/gram
Carbohydrate	4	16.7
Protein	4	16.7
Fat	9	37.6
Alcohol	7	29.3

FIGURE 1.7 Calories in foods

The term "Calories" listed near the top of the Nutrition Facts panel on a food label technically refers to the number of kilocalories in a serving of the food. It is equal to the total number of kilocalories provided by the grams of carbohydrate, fat, and protein in a serving. Alcohol also provides calories but currently nutrition information is not required on the labels of alcoholic beverages. The number of kilocalories in a serving of the food from the label shown here can be calculated as follows: (5 g fat \times 9 kcal/g) + (11 g carbohydrate \times 4 kcal/g) + $(8 \text{ g protein} \times 4 \text{ kcal/g}) = 121 \text{ kcal per serving}$.

phytochemical A substance found in plant foods (phyto- means plant) that is not an essential nutrient but may have health-promoting properties.

energy-yielding nutrient

A nutrient that can be metabolized to provide energy in the body.

macronutrient A nutrient needed by the body in large amounts. These include water and the energy-yielding nutrients: carbohydrates, lipids, and proteins.

micronutrient A nutrient needed by the body in small amounts. These include vitamins and minerals.

organic molecule A molecule that contains carbon bonded to hydrogen.

inorganic molecule A molecule that contains no carbon-hydrogen bonds.

kilocalorie (kcal, kcalorie)

The unit of heat used to express the amount of energy provided by foods. It is the amount of heat required to raise the temperature of 1 kg of water 1 degree Celsius (1 kcal = 4.18 kJ).

kilojoule (kJ, kjoule) A unit of work that can be used to express energy intake and energy output. It is the amount of work required to move an object weighing 1 kg a distance of 1 meter under the force of gravity (1 kJ = 0.24 kcal).

Nutrition Facts Serving Size 1 cup (236ml) Servings Per Container 1		
Amount Per Servi	ng	
Calories 121	Calories from	om Fat 45
	%	Daily Value*
Total Fat 5g		8%
Saturated Fa	t 3g	15%
Trans Fat 0g		
Cholesterol 20	mg	7 %
Sodium 160mg		7%
Total Carbohy	drate 11g	4%
Dietary Fiber	0g	0%
Sugars 5g		
Protein 8g	~ .	